
Vol 4 - No 10.

June 1991.



FOR SPECTRUM AND SAM USERS



DECISIONS! DECISIONS!
A Way To Program Design

COUDE SDECTOUM

SAM DICE DISC UTILITY: NEW!

Features READ, BACKUP, RECOVER erased files/lost data, REPAIR directories, DISC CHECK, LOCK OUT bad sectors, SEARCH for string, RENAME files, FORMAT all or just one track. £12.95 on Disc.

CD2 TAPE TO SAM DISC UTILITY: NEW!
Transfer MOST Spectrum tapes to disc. Gives great Spectrum compatibility. Transfer Fast Loaders, Pulsed, Countdown, Multi-Block, latest programs, to use. £10.95 on Disc

SP6 TAPE TO +3 DISC UTILITY: NEW!

Transfer tapes to +3 disc. Pulsing, Countdown and Multi-Block programs. FREE superb DISC CATALOGUER. Handles 128K programs. With SP6 Companion Vol 1. £14.95 on disc.

SP6 COMPANION VOL 2:

Gives FULL details on how to transfer more than 100 games. Needs SP6 (see above). £4.95

DMS +3 DISC MANAGEMENT SYSTEM:
NEW Version 1.1 now with printout, high capacity formats AND extended directories. Organise all your disc files. LARGE database; FAST search, EASY to use. £14.95 on disc.

PLUS THREE DISC UTILITY: D.I.C.E.

NEW Version 3.0 Now with high capacity format, data printout and disassembler. LOCK-OUT faulty sectors; RECOVER erased files and much more. Very easy to use. "An excellent package", CRASH Oct'88. £14.95 on disc.

SPECTRUM MACHINE CODE COURSE:

FULL course from beginner to advanced level. Suitable for ALL Spectrums. Disassembler and Editor/Assembler on cassette. £20.00.

DB2 PLUS 3 DISC BACKUP UTILITY: NEW!

Backup +3 PROTECTED discs to another disc or to tape. Easy to use. Supplied on disc. £14.95.

PLUS 3 DIARY & FILING SYSTEM:

NEW version 1.1 with full printout. Superb filing system/diary for the Plus 3 with LARGE database, fast search/retrieve and Biorhythms. £12.95 on disc STILL AVAILABLE: - SD5 Tape to M/D Utility; SO5 Tape to Opus; MT1 M/D Toolkit; SC6 Tape Utility; SW1 Tape to Wafadrive; CT2 SAM Tape Backup Utility; SM1 Multiface Suite - please ring for FULL Details.

MONEY BACK GUARANTEE - BUY WITH CONFIDENCE. UPDATES: SEND & NEW PRICE + OLD DISC FOR LATEST VERSION.

Send Cheque/P.O. to:-

"KOBRAHSOFT" Dept F,

Pleasant View, Hulme Lane, Hulme, Longton, Stoke-on-Trent, ST3 5BH. Overseas: - Europe add £1 p&p per item, Others please add £2) Send SAE (9"x5") for detailed catalogue - please mark envelope "ENQUIRY".

For more information please phone 078 130 5244

Access, Visa Welcome - Please phone above number. (24 Hour, 7 Day Service for FAST Mail Order)

CONTENTS

Vol.4 No.10.	•	June 1991.
News On 4		4
The Editor Spe	aks	5
Short Spot		
1991 Membershi		
Decision Table	_	
FILE CARD Revi		
Thought Spot		
SAM DICE Revie		
MasterDos Comm	•	
Unidos Poker	• • • • • • • • • •	27
Nev's Help Pag	re	31
Your Letters		35
Small Ads		38
FORMAT Readers		
MILLO MONBIO ADVIDUA ORDA	11' DODUGEO CUO:	
THIS MONTHS ADVERTISERS:-	ALL FORMATS SHOW BETTERBYTES	12 Back Cover
	D.G.OEKAICEO	J#
	BLUE ALPHA ELECTRONIC	
	CHEZRON SOFTWARE FLEXIBASE SOFTWARE	34 29
• ,	FRED	18
•	GARNER DESIGNS	29
•	GM SOFTWARE	20
	KOBRAHSOFT LEO SOFTWARE	2 18
	LERM	6
	PBT ELECTRONICS	16
	S.D.SOFTWARE STEVE'S SOFTWARE	26 30
	DIEAE & SOLIMULE	30

(C)Copyright 1991 FORMAT PUBLICATIONS. All Rights Reserved.

No part of this publication may be reproduced, in any form, without the written consent of the publisher. FORMAT readers may copy program material only for their own personal use. While every effort is made to ensure accuracy in FORMAT the publisher will not be held liable for any errors or omissions.

FORMAT is published by FORMAT PUBLICATIONS. 34 Bourton Road, Gloucester, GL4 OLE, England. Telephone 0452-412572.

Printed by D.S.LITHO. Gloucester. Telephone 0452-23198.

NEWS ON 4

AMSTRAD CUTS

Amstrad have made ten percent of their staff redundant from their Brentwood Head Office. The cuts, from director level down, reflect a drop in sales over the past six months. Insiders say that these may not be the last redundancies Amstrad will suffer.

MESSENGER ARRIVES

SAM Computers have at last started shipping their Messenger Interface. Designed to link a SAM Coupé and a Spectrum, the Messenger allows 'Executable Images' (that's running machine code games to you) to be shot to and through between the two.

Having loaded a 48k game on your Spectrum you press a button (the equivalent of the snapshot button on the DISCIPLE/PLUS D) and transfer the program to SAM. Once there you can play the game, save it to SAM disc or Snap it back to the Spectrum. It will allow the whole of the Spectrum's memory, including the 48k ROM to be transferred to SAM.

For DISCIPLE or PLUS D owners, who can Snapshot games to disc and then load into SAM, there is little new to offer except the ability to pass a multi-loader game back to the Spectrum to load the next stage.

At 29.99 it is an expensive way to enhance SAM's already excellent Spectrum compatibility. Specmaker from SD Software, Samtape from LERM and Specione from Steve's Software all allow Spectrum users to run most 48K software that wont run under SAM's own emulator.

JOYSTICK MOUSE

Blue Alpha Electronics has designed and launched the first mouse for the SAM Coupé. The new mouse, priced at £39.99 (plus £2 p&p), plugs into SAM's joystick port. This means that it is instantly compatible with any items of software that offer a joystick option,

including FLASH! and the new MIDI Sequencer package. The mouse can also be used from Basic with a small machine code routine used to update the Basic XMOUSE, YMOUSE and BUTTON variables.

As the new mouse will plug into any 'Atari standard' joystick port it will also work with most Spectrum joystick interfaces - only the +2/+3 joystick ports are wired wrong for it.

A full review will, we hope, be ready in time to appear in next months FORMAT.

SHOW HOTLINE

Bruce Everiss, organizer of the ALL FORMAT COMPUTER SHOWS has started an 0898 telephone service to keep people up-to-date with details of forthcoming events.

Having extended the shows from London to Birmingham, and with new shows planned for Bristol and Leeds (sometime before Christmas) the show calendar is now becoming very full.

The new Hotline, on 0898-299-389, will give details of show venues, dates and times.


ADVANCED DISC UTILITY

Kobrasoft have launched a new utility that is a must for all serious SAM Coupé disc users. Called SAM DICE the program allows editing of files, tracks and sectors on SAM discs.

Anyone familiar with some of the Norton Utilities on IBM machines will notice many similarities in SAM DICE. Priced at £12.95 the program comes on 3.5" disc with a manual that contains many technical details on SAM's discs.

News Credits: A. Graham. C. Mason

URGENT we need your news. Anything you think other people should know about. Items printed earn contributor 3 month extra subscription. For shows etc please give us at least 6 weeks notice.



It has come to my attention that someone is casting aspersions on FORMAT's claim of being the first magazine to review the SAM Coupé. To set the record straight, the first SAM's rolled off the production line just a few days before Christmas 1989. I had spent from mid October to then in Swansea working on the SAM project.

As soon as I got back to Gloucester I started to write, in conjunction with John Wase, the review that the Jan'90 issue of appeared in This had to be the first review because there were no SAMs to review until then. OK there were prototypes, I had one for several months, but even three weeks before released the only ROM available was a modified Spectrum ROM. The public version of SAM's ROM was completed only hours before the first machines were shipped.

One magazine only, Computer Trade Weekly, was allowed to review the (uncompleted) machine before Christmas 1989. If you read that someone reviewed SAM before FORMAT don't believe it, we were first, and we have stayed in the lead ever since.

The London ALL FORMATS SHOWS have been a great success story, and my bet is now on the Birmingham shows to really take off as well. The venue at the National Motorcycle Museum is very smart, the parking is excellent and the road; rail and even air links could not be better. The first show was fantastic and the next one, on Sunday 9th June, looks like it will be even better. I will be there, along (I hope) with Nev Young, Carol Brooksbank and a few others. If you want a really good day out then don't miss the show.

You will notice some changes on the Format Readers Service page Because of problems caused by month. some readers, who 'couldn't read the instructions `for adding simple postage/packing to their orders, we have been forced to review prices to include an element to cover shipping in the UK. At the same time I have added our Printer Interface (SPI) to the FRS page, again some readers had difficulty in realising, despite the fact that it was a separate advert and they were being asked to make out the cheque differently, that they couldn't lump together an SPI order with a FRS . order. The delays these problem orders were causing had become unacceptable, hence the change in the system.

Please also note that the issues in Volumns 1 & 2 of FORMAT are now only going to be available as complete volumns. This will save us money at the printing stage, so I have made a corresponding reduction in the price of the sets. For those of you who are still missing just a few of the early issues I will accept, this month only, orders for seperate issues from Vol at £1.50 each. These MUST be 1&2 ordered separately from the other FRS products (including other back issues) as they are not in our computer system anymore.

One bonus of the change. With the extra staff we now have we will be able to send out FRS orders on a weekly basis so you should be getting things through faster in future.

Sorry, no SAM Public Domain this month, Brent is tied up with exams. He will be back next month.

Bob Brenchley. Editor.

SAMTAPE 3+4

- * MAKES SAM ACT AS A SPECTRUM
- * WORKS ON MOST PROGRAMS
- * EASY COPY PROGRAMS TO DISK/TAPE
- * ACCEPTS +D/DISCIPLE SNAP SHOTS
- * EMULATES TASWORD 2, DTP BY PCG * LLIST/LPRINT, ETC. ALL KEYS WORK

VERSION 4 EXTRAS INCL SCREEN COPY. COMPRESSION OF FILES SAVES 10-60% CHANGE PALETTE COLOURS, SEARCH, ETC

VER 3 FOR DISK, OR 3T-TAPE £10.99 VERSION 4 - ROM2+DISK - £11.99

SAM ASSEMBLER 3

ASSEMBLER - FULL SCREEN EDITOR, AUTO TAB, LIST LABELS, HEX/BIN/DEC, DUMPS, PRINTER, ERROR MESSAGES ETC. INCLUDES DISASSEMBLER + MONITOR/SINGLESTEP TO DEBUG CODE. 64 COL SCREEN. SCRATCH PAD. INCL 256+512K VERSIONS £10.99

OFF ANY PROGRAM VALID TO 30.6.91(F3)

- DISK MANAGER + DOCTOR
- * REPAIR/VERIFY TRACKS

 * 1/2 DRIVES + 256/512K SAMS

 * EASY + V.FAST FILE COPIER

 * MAX 5 SWOPS FOR FULL DISK

- * SUPERB ERASE, UNERASE, ETC * FULL INFO INCL TO PRINTER
- BOOT PROGRAM. RAVE REVIEWS

ON DISK FOR ONLY £10.99

5000 ADDRESSES AND/OR PHONE NUMBERS A DISK. SEARCH/AMEND/ALPHABETIC SORT. PRINT LABELS, ETC. HOME/BUSINESS, £8.50

SAM TOOLKIT

incl sam assem.3 + reverse assembler (MAKES S.FILE FROM CODE), 2ND DISASSEM, GUIDE FOR WRITING CODE ON SAM, MEMORY PAGING, ROM/RAM, EXAMPLES, ETC. £14.50

THIS MONTHS VOUCHER

U

M

TAPE UTILITY D - TAPE TO TAPE BACK UP OF MOST SPECTRUM PROGRAMS. CONVERTS MANY FOR RELIABLE LOADING - £8.50.

TRANSPACK 2 (TP2) - TAPE TO DISK/M-DRIVE TRANSFER. 1000'S OF PROGRAMS INCL CLICKY, FIREBIRD, SPEEDLOCK. £11.99 NOT FOR NOVICE. INFORMATION BOOKS 1,2,3. £2.50 EACH. INFO OF 100'S OF TRANSFERS TP2 CAN'T DO AUTOMATICALLY.

Z80 TOOLKIT - "BRILLIANT PACKAGE" - YS 7/88. M/CODE PACKAGE SIMILAR TO SAM TOOLKIT. A REAL MUSTI £8.99.

PLUS3MATE AND MICROMATE - SIMILAR TO SAMDISK BUT FOR +3 AND M/DRIVE RESPECTIVELY. WILL CLONE, COPY FILES, SECTOR EDITOR ETC. SUPERB DOCTOR/TOOLKIT. +3MATE £12.99. MICROMATE £11.99

* MONEY BACK GUARANTEE

* SUPER UPDATE SERVICE

SAM HARDWARE SPECIALS

COUPE, DISKS, INTERFACES, ETC. * PHONE FOR SPECIAL OFFERS *

UK POST FREE, +£1 EUROPE, +£2 REST. DISKS 3" £2.20 EACH, 3.5" 70P EACH. ALL MIN 4 POST FREE. SAE FOR DETAILS. PROP:L.EVANS. TEL (091) 2533615. LERM, DEPT FORM, 11 BEACONSFIELD CLOSE, WHITLEY BAY, NE25 9UW.

By: - John Wase.

The May Birmingham All Formats Fair of many versions of the Font Library was a resounding success. My best files, is the latest one. bargain was an Epson sheet feeder for £25.00. Chuffed, and not concentrating I continued to circulate disasters. Always make a backup copy Brooksbank leapt out at me, thrusting a disc into my mucky paw. I can't really make head or tail of it, so I've reproduced it as it came....

Place: Carol's Study

Time: Thursday (am) before Birmingham

All-Formats Fair

The telephone rings

BOB BRENCHLEY: (on the phone): Do you want to kill me, or shall I commit suicide?

CAROL (deeply suspicious): What have you done?

BOB: I daren't tell you!

CAROL: You never know; I might forgive

BOB: Not when you hear what I've done. CAROL: (at end of tether) For heaven's sake, spit it out.

BOB: I've wiped the Format Font Library disc.

CAROL: (with amazing self control) How did you manage that?

BOB: (There follows a rambling and incoherent story about the activities of malign spirits which inhabit the "Format" office when everyone has gone home, which ends...): and I can't find the backup copy, but I've still got the paperwork.

CAROL: And I suppose you need to duplicate it in time for the Fair on longer, so here it is... Sunday.

BOB: That was the general idea.

Carol gently hangs up the phone.

There is a pause and she mutters something inaudible. Then, as the curtain falls she scrabbles madly in 98 REM ***************** disc boxes, trying to work out which,

really MORAL: No-one is immune from disc the stalls, when Carol and keep it in a safe place - but not so safe that you can't find it when the gremlins strike.

> Next, PRINT USING. No, it hasn't died. Geoffrey Smith of Fleet, Hants, writes that in Robert Brady's "USIN" procedure in line 10030 (actually misprinted as a second line 10020) which is intended to round "num" to the required number of decimal places. internal pair of brackets, enclosing (decplac+.5) is superfluous and leads to the wrong result. This line should be:-

> 10020 LET rnum=INT(num*10†decplac+.5). rnum=rnum/10†decplac

or, slightly shorter and quicker:- .

10030 LET p=10fdecplac,rnum=INT(num*p+ .5)/p

Geoffrey also challenges Roberts claim that his routine will put an end to all other "Print Using" routines, complaining bitterly that he, too, is a contender with his 48K Spectrum routine for producing aligned columns of numbers in tabular form. All right, it was a bit long and needed a lot of typing in, so I evaded the issue (everyone please make sure you send things on disc or tape). I can't any

- 5 REM EXAMPLE OF PRINT ROUTINE
- 10 LET AS=" ": REM 15 SPACES
- 20 LET B\$="0.000000000"
- 25 LET print=100
- 30 GOTO 500
- 99 REM PRINT SUBROUTINE

```
100 LET P=10†N2
 110 LET XI=INT (X*P+.50001)/P
 120 LET X$=STR$ XI
 130 LET S$=A$(1 TO N1+sp)+B$(1 TO N2+
 140 IF XI=0 OR XS="" THEN LET LO=0: G
     OTO 160
 150 LET LO=INT (LN (ABS XI)/LN 10+1E
     -9) *((ABS XI)>1)-((ABS XI)<.0999
     99) +(XI<0)
 152 IF LEN XS=1 THEN GOTO 160
 155 IF X$(1 TO 2)="-." THEN LET X$="-
     0."+X$(3 TO ): LET LO=LO+1
 160 LET S$(N1+1+sp-LO TO N1+sp-LO+LEN
     X$)=X$
 200 LET Z$=Z$+S$.
 220 RETURN
 498 REM **************
 499 REM EXAMPLE FUNCTIONS
 500 INPUT "next x =":x1
 502 LET ZS=""
 504 REM *************
 505 LET x=x1: LET n1=3: LET n2=3: LET
     Z sp=2
 510 GOSUB print
 514 REM *************
 515 LET y1=x1*x1
 520 LET x=y1: LET n1=2: LET n2=4
 525 GOSUB print
 529 REM *************
 530 LET y2=SIN x1
 535 LET x=y2: LET n1=n: LET n2=4
 540 GOSUB print
 544 REM **************
 545 LET y3=COS x1
 550 LET x=y3
 555 GOSUB print
 559 REM *************
 560 LET y4=TAN x1
 565 LET x=y4: LET n1=4: LET n2=6
 570 GOSUB print
 574 REM **************
 575 LET y5=EXP x1
 580 LET x=y5
 585 GOSUB print
 589 REM *************
 590 LET y6=EXP (-x1)
 595 LET X=Y6
 600 GOSUB print
 604 REM **************
 605 LET y7=(y5-y6)/2
 610 LET x=y7
 615 GOSUB print
 619 REM ***************
 620 LET y8=(y5+y6)/2
 625 LET x=y8
 630 GOSUB print
 634 REM **************
```

As printed, the program allows you to be able to specify the numbers of figures to be printed before and after the decimal point separately for each column, to alter the number of spaces between each column and the next, to round each number to the number of places specified, to align all decimal points in each column of figures, to right justify without trailing zeros, but to allow for printing a leading zero before the decimal point if the absolute value of the number is less than one, and finally, to accommodate negative as well as positive numbers.

The print subroutine (lines 100 to 220) is followed by a set of calculations of natural functions of x1 - the square, sin, cos, tan, e to the power of the number and so on. With each function, the user must specify the number of figures before and after the decimal point, (nl and n2), and the number of spaces between this column and the previous column (sp), the "print" subroutine requiring them as input along with the number to be printed. After rounding to n2 decimal places, the number converted into a string (x\$) and then superimposed on the template string (s\$) set up in line 130. LO (line 150) determines the positioning of x\$ within s\$ to ensure alignment decimal points. Line 155 inserts a zero before the decimal point of negative numbers (a Spectrum failing), and the actual superimposition is in line 160, whence it is appended to an accumulator string (z\$) in line 200. When complete, z\$ is printed as one row from lines 700-710 which are set up to print in condensed mode with a

left hand margin of 5 spaces on an Epson RX80 printer - adapt the code to your interface and printer combination Alan, if the magazine's defunct, - up to the maximum line length, which, for the RX80 is 137 characters and spaces. Do remember that the prints up to 8 Spectrum only significant figures in addition to the decimal point; the subroutine will pad bigger numbers with enough trailing keep the column rightjustified.

æ	x^2	ร์เก 🌫	C05 X	tanx
-1.000	1.0000	-0.8415	0.5403	-1.557408
-2,593	0.2500	-0.4794	0.8776	-8.546302
-8.100	8.8100	-0.0998	0.9950	-0.100335
-0.850	0.0025	-0.0500	0.9988	-0.050942
-0.010	0.0001	-9.8100	1.0000	-8.919000
0.000	0.0000	6.0000	1.0000	6.888899
0.050	0.0025	0,0500	0.9988	0.050642
9,198	0.0100	0.0998	0.9950	9.180335
1.000	1.0000	0.8415	0.5403	1.557408
2.000	4.9996	0.9093	-0.4161	-2.185040
3.000	9.0000	0.1411	-0.9900	-0.142547
4.000	16.0000	-0.7568	-0.6536	1.157821
5.000	25.0000	-0.9589	9.2837	-3.380515
5.000	34,0898	-0.2794	8.9602	-0.291006
7,000	49,0000	8.6578	0.7539	6.871448
8,000	64.0000	0.9894	-0.1455	-6.799712
9.000	81.9000	0.4121	-0.9111	-9.452316
18.966	100.0000	-0.5440	-0.8391	0.649361

This diagram of sample output shows how the thing works. I really think that that ought to be the end of "Print Using", so I'm not going to print anything more on it unless you convince me very hard...

Next, a letter with both brickbats and bouquets from Alan Cox of St Clears, Dyfed (again). Brickbats first (with which I agree). Typing in listings from "Format" is tortuous (I know, Alan; I've just typed in the above), ...and with listing photoreduction, it is almost impossible to tell the difference between small "ell" and the cypher "1". Please avoid them in listings.

Alan also says some nice things about "Format" and asks what is the Many thanks, Bjorn.

copyright position about published many years ago. Essentially, there's not too much of a problem. I agree that much of the material is new to our newer readers, and would bear repeating. What do other think? Drop the letters page a line and tell us.

Bjorn Nyberg (I owe you a letter, Bjorn, my apologies), has written with another Spectrum routine which solves a different, yet related problem that of printing out strings from an array without unnecessary spaces at the end. It is a simple Basic program, the initial function being the core of the whole thing. The "real" length of any string in the array is contained two-digit number at in a beginning. The function limits any string printout to the "real" length. The maximum dimensioned length in a DIM line must be at least the length of the longest string in the DATA line, plus 2. The program is not error-trapped - add your own if you use the routine.

9100 'starts a short demo Line program. An exclamation mark is added to the strings in the array to show that they print out without any superfluous spaces. To see how it would have looked otherwise, merely insert REM behind line numbers 9000 and 9120 and add the line: -9125 PRINT a\$(p)+"!"

Try it!

9000 DEF FN a\$(x)=a\$(x)(3 TO VAL (a\$(x)(1 TO 2))

9010 DIM a\$(3,20)

9020 RESTORE 9050: FOR n=1 TO 3: READ x\$: LET x=LEN x\$+2: LET y\$=STR\$ x

9030 IF x<10 THEN LET y\$="0"+y\$

9040 LET a\$(n)=y\$+x\$: NEXT n

9050 DATA "sword", "disintegrator", "rev olver"

9100 CLS: PRINT "Press a key for demo of result": PAUSE 0: CLS

9110 FOR p=1 TO 3

9120 PRINT FN a\$(p)+"!"

9130 NEXT p

Next, Simon Goodwin. Yes, THE Simon not change as much... Goodwin, who sends me three items. And OK, SAM owners, I know you've been waiting, but it's refreshing to have 110 LET n=9+RND(45) some stuff for the Spectrum, isn't it. And you can use it on SAM, after all, so I'm pretty unrepentent. Anyway, this is actually for SAM, so your wait's not in vain.

Simon thought that SAM owners ought to have a fast sort. Enter SORTDEMO. It's about thirty times faster than the usual Bubble Sort or Swap Sort when asked to put 1000 random numbers in order, is nevertheless short and simple, needs no extra storage and can easily be translated into other languages. Simon mentions that it is important that SAM users should use the best algorithms as well as the best Basic: SAM basic has structured features, that make algorithms easy to express and follow, once you are used to the conventions involved.

The program SORT DEMO demonstrates this admirably. In it, PROC SORT_UP uses a fast Shell Sort which takes an array name as its parameter, and therefore is worth saving as part of OWIL library "useful of procedures", since it is not "hardwired" (I like it, Simon) with a particular name. The classic computer Scientist D. E. Knuth tabulated the "worst case sort effect for large N" for various algorithms:-

Bubble Sort N*N/2 Swap Sort N*N/2 Insertion Sort N*N/4

Quick Sort 2*N*LOG2(N) 1.6*N*LOG2(N) Shell Sort

LOG2(2)=1, LOG2(4)=2 ... LOG2(1024)=10,etc.

Back in June '89's "Format" (Vol 2 No 10), Nev Young explained the first three, but not the last two, which are particularly fast where there are lots of data to be sequenced. Note that the Bubble Sort is not too bad when the items are ALMOST in order - which is why "Football Manager" is slow at the start of the League season, and much faster later when the club order does

100 CLS #

120 PRINT "Generating table of ";n;" n umbers:"'

130 DIM Table(n)

140 FOR i=1 TO n: LET r=RND(999), Table (i)=r: PRINT r;" ":: NEXT i

150 PRINT ''"Sorting ";

160 SORT UP Table()

170 PRINT "complete."'

180 FOR i=1 TO n: PRINT Table(i);" ";: NEXT i

190 : STOP :

200 DEF PROC SORT UP REF a()

210 LOCAL i, j, n, d, count, temp

220 REM Uses a Shell Sort -much faste r than Bubble Sort!

230 REM Sorts elements of array A into ascending order of A

240 REM See Burtiss AT, Data Structure s Theory and practice

250 REM 2nd Ed., Academic Press, New Y ork, 1975, p 464-465.:

260 LET n=LENGTH(1,a())

270 LET d=1: DO : LET d=d+d: EXIT IF d >=n: LOOP

280 REM "Otherwise: if D>1, D:= 2 ↑ (L N(n-1) DIV LN(2))-1"

290 DO

300 LET d=(d-1) DIV 2

310 EXIT IF d=0

320 LET count=n-d

330 FOR i=1 TO count

340 LET j=i

350 DO

360 LET 1=j+d

370 IF a(1) < a(j)

380 LET temp=a(j), a(j)=a(1), a(1)=temp

390 LET j=j-d

400 LOOP IF j>0

410 END IF

420 LOOP UNTIL 1

430 NEXT i

440 LOOP

450 END PROC:

That's all for now, folks. See you next month. And please keep sending your short spots to me (on disc or tape please):-

John Wase, Green Leys Cottage, Bishampton, Pershore, Worcs, WR10 2LX.

I can't write a Without them, column. Many thanks.

April issue has only been in readers into a special account. The hands for just over a week. But it is winner of this years pot will be nice to say that we are already receiving subscriptions under our SUMMER'91 MEMBERSHIP DRIVE.

It is still too early to have any idea how successful this years drive is going to be but I will be reporting progress each month. Still, Bob tells me I've got to write something for this months FORMAT so I thought like to hear how readers would successful our last membership drive (in 1989) was.

started the 1989 Membership drive in the August issue (Vol 2 No 12). Like our new SUMMER'91 drive the idea was for existing readers to introduce new people. (Word of mouth having proved, time and time again, the best way to spread news of the benefits of INDUG membership and FORMAT). As an incentive Bob put 50p for each new member introduced into a fund which was to go to a winner selected from those who introduced the new members.

Autumn'89 membership drive finished at the end of December 1989 and the results were published in the March 1990 issue (Vol 3 No 7). In the members 126 new end there were this resulted in introduced and Alister Marsh walking of with £63 after introducing two people (his brother - Jeff, and a friend from work) to INDUG. Alister had been a member himself for nearly two years and had tried to persuade Jeff to join before, but it was only when he shoved a copy of the membership form in front of him that Jeff signed up.

remember that for each new member introduced under our SUMMER'91

It is mid May as I write this, the membership drive there is £1 going charity and if we only get as many new members as we did in 1989 then the selected charity will benefit to the tune of 126 plus the interest earned on the account. Remember it could be your favourite charity that wins the money, just introduce a new member using the form we printed last month (extra copies available on request) and if you are the one pulled out of the hat at the end of September then you get to nominate which charity receives the money. Of course there is also an added incentive for you to introduce someone to INDUG, as well as nominating the charity you also win a - no more LIFETIME SUBSCRIPTION renewal notices ever.

> In 1989 Bob pointed out that there 1.5 million an estimated were Spectrums still in circulation. While this number has fallen over the last two years there are must be at least 1 million still going strong. Add the growing ranks of SAM users, and FORMAT still has a large potential audience that needs to be tapped. It is up to you, our readers, to help us achieve the growth we need. As members of the largest Spectrum & SAM User Group in the world you owe it to yourself and other members to spread the word. In 1989, there were around 1400 members. We now have over 2500 so I expect the new membership drive to produce much better results. You all know someone with a Spectrum or SAM Coupé so, if they are not already members, all of you know at least one person you can introduce. No excuses now, copy the form from last months issue and get someone to fill it in and send it off - TODAY.

Jenny Bundock. Membership Secretary.

FORMATS COMPUTER FAIR

Thousands of bargains! Computers, printers, business software, games, monitors, public domain, shareware, keyboards, media, disk drives, user groups, memory, joysticks, modems, books, magazines and lots more. Huge savings for all computer users.

Saturday 22nd June 10am - 5pm

AT:

The New Hall of the Royal

Horticultural Society

Greycoat & Elverton Street,

Westminster, London

TUBES:

Victoria, Pimlico,

St James Park Admission £3

Stands Only £75

Book with:

JOHN RIDING

0225 868100

12 Rickfield, Bradford on Avon,

BA15 1PP

TICKETS:

Avoid queuing, advance tickets

from the above

(Cheques made payable to

JRMH - Visa - Access)

SHOW ORGANISER **BRUCE EVERISS**

CECISION TABLES FOR PROGRAM DESIGN

By: - Jacob Minidor.

INTRODUCTION

This short series of articles will deal with a very important tool of software design, called DECISION TABLES. In what follows those tables will be defined, explained and it will be shown how to produce and use them in software design and implementation (coding) then (if FORMAT's Editor, and magazine space, permit) the subject will be enhanced to include state transition tables.

CONCEPT DEFINITION AND STRUCTURE

Decision tables are (as the name suggests) a tabular way of specifying a number of possibilities and the actions to be taken on each occurrence. The basic structure of the table is made of four quadrants as shown in Fig 1 below.

Condition	Condition
Stub	Stub
Action	Action
Stub	Stub

Fig 1.

The conditions are binary. That is, only two outcomes are possible for each condition - Y (for yes) and N (for no). Below the list of conditions comes a list of actions which can be taken and below each condition entry combination a sign is made if the action should be taken or not.

Lets try a simple example. Suppose we design a small adventure game consisting of just three locations. The first contains a lamp, the second contains an apple and the third location is empty. The description of a room's content can be dealt with by using the table in Fig 2, where X

means to take the action and n/a means not applicable.

Is it location No 1.	Y	N	Y	Ņ
Is it location No 2.	Y	Y	N	N
Display "Room contains:"	n/a	X	Х	
Display " a Lamp."	n/a		x	
Display " an Apple."	n/a	X	'	

Fig 2.

Some points should be noticed in this table.

All the combinations are listed, even those that are impossible like the first combination which imply being at locations 1 and 2 at the same time. Impossible combinations should be marked as such.

Combinations 2 and 3 mean being at locations 2 and 1 respectively and combination 4 mean being at location 3 (by not being at locations 1 and 2).

Generally it can be said that if there are N binary conditions, the table will consist of 2N combinations columns. This make decision tables hard to be used when the number of conditions becomes greater then 4 or 5 and there are ways to reduce the number of combinations such as using equivalence classes consisting of identical columns.

What I would like to present is a way of designing and using decision tables which is simpler to use.

First lets rotate the table so that it will look like the one in Fig 3.

The number of lines depends on certain values which will be explained soon. Also, instead of using the title

	Cond.	•••	Cond.	Cond.	Cond.	Actn.	Actn.	Actn.	 Actn.
Comb. 1									
Comb. 2				<u> </u> .					
Comb. 3									

Fig 3.

"condition" it is preferred to use the word "parameter" on which the decision depends. In order to construct a decision table we first build a preliminary table in which we define the parameters and their possible values. The structure of this table is that of Fig 4.

Some explanations for the column titles:-

The parameter name could be any representative name (i.e. room) or just a letter (i.e. R).

Values are the values that are valid indicat for the parameter (i.e. 1,2,3 or "A", should "B", "C") or range of values (i.e. 1 table. to 2 or "a" to "p").

Representative values are values which represent the actual values. It is recommended (for reasons which will be explained later) that these values should start from 0 (zero) in steps of 1 (it may happen that the two sets of value will coincide).

The number of possibilities is the number of different representative values.

The multiplier is computed as follows:-

The multiplier for the first parameter is always 1.

If parameter i has m_1 possibilities and its multiplier is k_1 then the multiplier k_{1+1} of parameter (i+1) equals $k_1 * m_1$.

The role of the multiplier is to indicate how the representative values should cycle alternatively in the table.

To demonstrate these concepts lets return to our simple example and suppose that only the first location is lit and the others are dark so that in order to describe anything in locations 2 and 3, the lamp must be on. The preliminary table will look like the example in Fig 5.

No.	Parameter Name	Values	Representative Values	Possibilities (number of)	Multiplier
	-				

Fig 4.

No.	Parameter Name	Values	Representative Values	Possibilities (number of)	Multiplier
1	Room # R	1,2,3	0,1,2	3	1
2	Lamp L	off,on	0,1	2	(3*1=)3

<u>Fig 5.</u>

The decision table produced from it only if the representative values will look like Fig 6. Where:-

Action 1 is: Display "room contains:" Action 2 is: Display " a lamp" Action 3 is: Display " an apple" Action 4 is: Display "It's dark in here. You see nothing".

L	R	Actn 1	Actn 2	Actn 3	Actn 4
0 0 0	0 1 2	Х	Х	`	X X
1 1 1	0 1 2	X X	X	x	

Fig 6.

Note that the parameters appears in the table from left to right in descending order of their sequence number in the preliminary table (i.e. R - parameter #1 - is first from the right and L - parameter #2 - is second from the right).

note how the values of the parameters alternate in the column according to the multiplier: R with multiplier I has its values alternate every time, while L with multiplier 3 has its values alternate every times.

We have 6 different combinations in table, the result of multiplication of the last multiplier the last number with (2). This is always possibilities true.

If we denote by vi the representative value of parameter i and by ki its multiplier, then the sequence number J of any combination is computed by the following formula:-

$J = 1 + v_1 * k_1 + v_2 * k_2 + ... + v_n * k_n$

For example, being in room 2 with lamp on is combination #5 but then $v_1(R)=1$, $k_2=1$, $v_2(L)=1$, $k_2=3$ so that J = 1+1*1+1*3 = 5.

The above formula work correctly Fig 7.

starts from 0 in steps of 1.

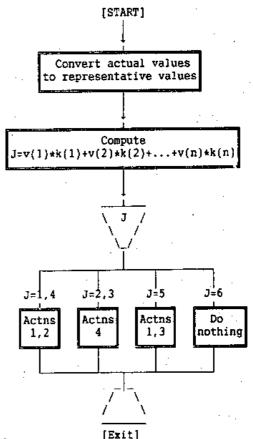
Any mathematicians reading this may like to note that if the conditions are all binary then the combinations lines will have binary numbers which are 1 less then the line number of that combination.

Note that if we stick to the conventional way of using decision tables (that is, using only binary decisions) we would have to use a table with 3 condition stubs and 8 (=23) combinations columns.

USING DECISION TABLES IN PROGRAMS

The main idea of implementing a decision table in a program is to the number J of compute combination (using the above formula) and using a "case", "select" "computed goto" structure of your chosen programming language to invoke the correct actions.

Using a conventional flowchart the implementation could look like:-



All combinations with same actions to be taken can be directed to the same target block of action (as was done in the example).

A Basic implementation (not written in and particular version of Basic) could look like this:-

10 DIM v(2): DIM k(2) 11 LET v(2)=0: REM Lamp is off 12 LET k(1)=1: LET k(2)=3

(converting block)

40 IF room=1 THEN v(1)=0

ELSE IF room=2 THEN v(1)=1

Else IF room=3 THEN v(1)=2: REM
(when lamp is on, v(2) contains 1)

100 LET J=1 110 FOR I=1 TO N 120 LET J=J+v(I)*k(I) 130 NEXT I 140 GOSUB 1000+J*10

(rest of program)

1010 GOSUB 2000 1015 RETURN 1020 GOSUB 3000 1025 RETURN 1030 GOSUB 3000 1035 RETURN 1040 GOSUB 2000 1045 RETURN 1050 GOSUB 4000 1055 RETURN 1060 RETURN

2000 PRINT "Room contains: a lamp"
2099 RETURN
3000 PRINT "It's dark in here. You see nothing"
3099 RETURN
4000 PRINT "Room contains: an apple"
4099 RETURN

If the IF...THEN...ELSE... form is not available in your Basic you just need a few extra tests.

Well that's all there is room for this month. Back next month with Part Two.

PBT ELECTRONICS

P.B.T. Electronics Ltd., Unit 17, Port Talbot Workshops, Addison Road, Port Talbot, West Glamorgan, SA12 6HZ. Tel No. 0639 885008

SAM COUPE COMPUTERS
SAM Coupé + 1 Disc Drive£199.99
SAM Coupé + 2 Drives£275.00
SAM Internal Disc Drive£79.95
SAM 256K RAM Expansion£39.95
SAM Comms Interface£29.95
SAM External Disc Interface£29.95
SAM Coupé 512K + 1 Drive£235.99
Blue Alpha Voice Box£39.95
DOT MATRIX PRINTERS
Citizen 120D (Parallel)£140.99
Citizen 120D (Serial)£150.99
Citizen 124D£195.50
Citizen Swift 9 Colour£195.50
Citizen Swift 24 Colour£299.50
SAM Colour Dump Software£8.99
(FREE on request with Swift 9/24 Colour printers)
CABLES & CONNECTORS
Parallel Printer (BBC/+D)£7.99
Parallel Printer (+3 Type)£7.99
Serial Printer Spectrum Type£8.99
Spectrum Cassette Leads£1.99
SAM Scart to Scart£9.99
SAM Dual Joystick Adaptor£7.99
BBC/+D Dual Drive Connector£14.99
200, 12 200 200 200 200 200 200 200 200 200
SPECIALS
3.5" DS/DD Discs, Box of 10£6.49
Lockable 3.5" Disc Box - 40£4.99
Lockable 3.5" Disc Box - 80£7.99
3.5" 80Trk Disc Drives£99.99
Citizen 120D Printer Ribbons£4.49
I
Star LC10 Ribbons - Black£5.99
Star LC10 Ribbons - Colour£7.99

All prices include VAT @ 15%
POSTAGE: Printers/Computers £5.00
All other products £1.00
Make Cheques/Postal Orders Payable
to PBT Electronics. Allow 28 days
for UK mainland delivery.

MGT DISC DRIVES AND PLUS D
INTERFACES REPAIRED
3 MONTH GUARANTEE GIVEN ON REPAIRS
Please phone before sending repairs.

FILE CARD AND FILING CABINET

Reviewed By: - Adrian Russell.

B.S.E. Software has recently released two data base programs called FILE CARD and FILING CABINET for the SAM Coupé.

These are supplied on a single 3.5" inch disc which will auto boot when you press F9. After an intial picture you are given a choice of loading either of the two programs.

FILE CARD is a very straightforward program to use. After loading you are given 9 options from a menu.

Option 1 is to exit from the program where you are asked to confirm before exiting to make sure you have saved the files first.

Option 2 is used to create a new filecard. Each file only holds 200 cards each card having 10 lines of 20 characters. You enter the cards one line at a time and then confirm it is correct before being returned to the menu. You are able to alter any line as often as you need to get it right before returning to the menu. You do have to enter all 10 lines but they can be left blank by just pressing enter.

The third option lets you search for a particular card. You specify the card by entering the top line of data on the card. It must match exactly but if you enter just the first few letters then all the cards that begin with those letters will be flashed onto the screen. This is quite useful if like me you can't remember what somebody is called.

Options 4 and 5 let you save and load the filecard to disc. Unfortunately the copy I had for review seemed to have a bug in it as after saving the data and then loading it back the program had forgottem how

recently many records had been used and started as called to overwrite cards but I expect this for the will be fixed on the production versions.

Option 6 gives a list of all the first lines of all the cards. You can also send this to a printer for a permenant copy. Option 7 is like option 6 but the complete card if printed.

Option 8 lets you scan through the cards in turn. you can go forwards or backwards and hold the data on screen.

The final option is to allow you to amend a card. This time you have to give the number of the card to find it rather than the first line, so you have to use option 3 or 6 first which can be a pain. You can then alter any of the lines before resaving the card in the filecard.

In all this is quite a nice program to use. It is simple, free of frills, although there a some weird sound effects, and very easy to use. It is not the fastest database I have ever used but then its not the slowest either. Its performance is adequate for what it is and should prove useful for the computerization of christmas card lists, names & addresses etc.

The other program filing cabinet is in some ways the big brother of filecard. It is loaded in the same way from the initial menu. There are only 7 options for this program but it is a more powerful and versatile program. When you begin you need to create a new file. You will need to think about this before beginning.

The create option will ask simple questions to describe the data you intend to hold. Each record can have from 1 to 8 fields each with a name of

up to 12 characters. Each field can be of up to 50 characters in length. When you have specified the format of the records you are told how many records you are told how many records you many records you want at this stage. Once more I think I got a bad one as when I created a file of 8 fields each of 50 characters I was told there was room for 73 records. So testing the error trapping I tried 730. It worked!

The second option is to enter data into the records. Only the first field HAS to have something in it the others can be left blank. It was noticeable that when there where a few hundred records in the file it took some time to add another. Indeed all functions got slower the more records there were. I would try and limit the number of records to 400 unless you have plenty of time.

Option 3 lets you view the records one after the other. You can move back and forwards amend, delete and print the records.

Option 4 is the search function. You can ask to find any record by entering the data in any of the fields. Then you can view them with the same options as in the previous option. The difference is that only the records that have a field matching the entered data will be shown.

Options 5 and 6 are the save and load and option 7 exits the program.

Again this is a very simple to use well presented and useful program. However the limited storage capacity, and the lack of control over printer layouts, detracts from the value of the programs to more experienced users.

Both programs are avilable, at a cost of £6.00 per disc, from:-

B.S.E. Software 46;Anderson Walk, Bury St Edmunds, Suffolk, 1P32 60H.



How can something so cheap contain so many things?

GAMES, REVIEWS, SCREENSHOTS, INTERVIEWS, DEMOS, and LOTS MORE.

<u>AND</u> be so highly rated?

"Ridiculous value for money" - Bob Brenchley. "Unbeatable" - SCPDSA. "Professional..Excellant" - CRASH.

BUY IT NOW AND FIND OUT FOR YOURSELF.

Only £1 on SAM Coupé 3½ Disc.

Send Cheques/Postal Orders to:-COLIN MACDONALD, 40, Roundyhill, Monifieth, Dundee, Scotland, DD5 4RZ.



OFTWARE

We have a very full range of Educational Software for both School and Home use. The range embraces Infant and Junior work, and covers the new NATIONAL CURRICULUM requirements in Maths and English.

Programs are available for the SAM Coupé and all Spectrums from the 48K onwards - even the +2A - and will work in 48K or 128K modes. They can be supplied on cassette, microdrive cartridge and most types of disc.

SAE for lists, please
B.SEYMOUR,
25, CHATSWORTH GARDENS,
SCARBOROUGH,
NORTH YORKSHIRE,
YO12 7NO.

Phone, any time, 0723 372621.



THOUGHT SPOT.

By:- Jeremy Cook.

.topS thguohT s'htnom siht ot emocleW

As reve there si a noitceles of selzzup of suoirav kinds, muscles brain your exercise can you which with.

Note: my address has changed, please send anything to the new address below.

Also below is the fiendishly easy prize puzzle, for which the winner is awarded ONE YEARS FREE SUBSCRIPTION to FORMAT! And those who don't enter pay double next time (only kidding folks).

You may be wondering about the winners and solutions for previous prize puzzles. Owing to the troubles that caused this column's absence for several issues a little while ago, I received nothing for puzzles 4 and 5. For puzzle 3 I received entries from W.Lane, David Stockford, and Ettrick Thomson (which they need not send in again), plus a letter from Alan Cox. Because of this small response I intend to repeat puzzles 3, 4 and 5 in the near future. So come on, start thinking about it now; I want you all to have a go.

PRIZE PUZZLE NO.8 - QUARRELSOME QUEENS

You are on a chess board with eight quarrelling queens. A queen will quarrel with any other queen on the same row, column or diagonal. The only way that you are going to get any peace is to manoeuvre the queens into positions in which they can quarrel with no other queen. Leaving aside for the moment the tact and diplomacy you will need, where should the queens be manoeuvred to? Write a program to work out at least one set of positions. Having sorted out the 8x8 situation you find everybody calling for you to sort out their problems. Rapidly you

discover that a program that can position N queens on an NxN board is needed. (This is not possible for N=2 or N=3, but is it possible for all N>3?).

Send your program in by 1st August 1991 to:-

Thought Spot, c/o Jeremy Cook, 6, Burgoyne Road, Sunbury-on-Thames, Middlesex, TW16 7PW.

(Note that discs and cassettes will only be returned if an SAE is enclosed).

Even if you can't do all of any particular puzzle, I am still interested in what you have done and what ideas you have.

And now for something completely different.

ANAGRAMS

Can you think of one word anagrams for the following? For example, given DYNAMO the answer is MONDAY.

- 1. INTEGRATION
- 2. ENUMERATION
- 3. PSITTACINE
- 4. COAGULATE

LETTER SUM

Each letter in the sum below stands for one and only one digit and no digit is represented by more than one letter. Which digits do each of the letters stand for?

CROSS +
ROADS
DANGER

REBUS

A rebus uses pictures, numbers, and letters of the alphabet to make words and sentences. What do these mean?

- 1. HOROBOD 3. FEEL WORLD
- 2. R
 ROADS 4. TI
 A
 D
 S 5. MONA 7 6
 LISA 13

CRYPTOGRAM

In the following cryptogram each letter of the alphabet has been replaced by another letter (or perhaps itself). What does this passage say?

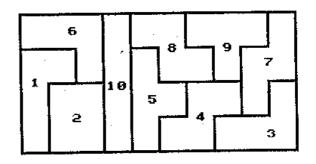
GF PRTN IBKPTAOCBK PROKNMBX, NGDEPRTFO PRKGQOR DGSTFO JOTEPCX TGFGNIREKE DBFX DTCEN BLGSE PRE PRE ICBFEP; NESEKBC NGDEPRTFON TF WBAP, NESEKBC MGZEF RQOE NGDEPRTFON, XECCGU AROFYX NCBLCTYE BN GWWTAE LCGAYN, NTCEFP BN R'OOE LTKMN.

As the curtains close on another Thought Spot, and the applause dies down, I'd like to take this opportunity to thank you all for coming and hope you will join me next month. Thanks in particular to Alan Cox for his letter of support.

Lastly, please, I mean PLEASE try
the prize puzzles and send in your
solutions, otherwise the prize puzzle
as we know it could become extinct.
Also, I would be happy to read your
comments, so drop me a line. Bye.



Tetris:-



Draw your own conclusions:-

- 1) None of your sons is fit to serve on a jury.
- 2) Mr Smith is inexperienced.
- 3) None but boys with eight brothers learn Greek in this school.
- No bird in this aviary lives on coconuts.

Anagrams: -

roasts, circle, recede, threat, itches, candle, vowels, polyps.

GM-Calc (Version 1.0) A SAM Coupé SPREADSHEET PRICE £9-99 inc p&p.

The program allows a worksheet of 52 columns by 100 rows, providing the user with 5200 cells, each comprising 9 characters. Copy range, Erase range and Print range are all possible. Even copies formulae. Graph worksheet to screen and/or printer. All commands available from pull-down menues. Facilities available are too numerous to list here.

GM-Base (Version 2.0) A SAM Coupé DATABASE PRICE £7-95 inc p&p.

Search and Sort on ANY field. Print all or selected records. Insert, Append or Delete also available. Configures itself to 256K or 512K on booting the disc.

Order direct from: - GM-SOFTWARE, 48 Main Rd, Crynant, Neath, SA10 8NP.

or send SAE for further details.

SAM DICE

A Disc Doctor For The Coupé

Reviewed By: - Carol Brooksbank.

You know how, if you accidentally leave a disc in the drive when you switch SAM off or on, the inevitable result is a corrupted sector and an important file which refuses to load. Well, when I wanted to test this disc utility which comes to the rescue at moments like that, I could not find a disc with a damaged sector. So I made a copy of a wordprocessor disc, put it in the drive, and switched off and on half a dozen times. The result - not a single duff sector anywhere. So I was obliged to use SAMDICE's excellent sector editor to corrupt the bytes in a directory entry, and some of the file's find-next-sector bytes, before I could test the facility for recovering a corrupted file.

This did throw up a problem. I corrupted the directory entry by

changing the start track to an impossibly high number, and when I tried to get the file information display, the program crashed. If corruption had caused that to happen, you would have to change the directory track/sector bytes to something legal before you could begin recovery.

on You find the sectors one by one, and there is a facility for logging each was into a memory file, with or without the next sector bytes. When you have in recovered all the sectors, or as many the as can be loaded, you exit to BASIC ore and save the log as a code file. My for test file was completely recovered and useable. I had been careful to damage a file whose sectors followed one I another near the start of the disc, by and in real life it is never that

[[ev			ctory (1		nalyse	Cuit
I	Directory	I Data	Not used			
					ree iles	15k 3B
					ata sed	789K 767K 13K 3B
				F F	ize ormat	18 512 888K
				\$	ectors	100 18 545
					isk Data Packs	168
17771200	Orive 1	niev ligh				
	melna I	Disk Map		Ř	OM OM	572K
	San Dice	UTILITY		Di	'iVe5	j V2.1
					M Coupe	
	Copyright	(c) 1991 Ko	brahsoft	All Righ:	ts Reseri	red .

when you call up file information to show only the sectors used by the file. It gives you some idea of the areas to search. There is also a FIND facility which will search the disc, from the current track/sector to the end, for a list of up to 10 bytes. This helps especially in recovering ASCII files because if you know what the first letters on the next sector will be, the program will find them for you. It helps, of course, if you are familiar with the file you are trying to rescue.

If any sectors are irrecoverably damaged, .you will have to repair the file after recovery, but usually you can rescue the bulk of a file. The program has an option for creating a dummy bad sector file, which does not appear in the directory but which locks out damaged sectors.

The normal display shows half a sector at a time, the bytes in hex and their ASCII equivalents. If you switch to ASCII only display, a whole sector is on screen at once, which speeds up the disc search.

The Editor lets you repair minor damage to one sector without the need to log the whole file. Its display is normal hex/ASCII one. At the bottom of the screen are the cursor byte's decimal and binary equivalents, the decimal value of the word held by the cursor byte and the next one, the machine code instruction represented, and the BASIC command if the byte could be a BASIC token. Input for changing these can be hex, decimal OT alphanumeric. Ιf you are new to modifying directories or file headers, the handbook contains a description of all the bytes in both.

In addition to the file doctor facilities, the program offers bulk View, copying and erasing of selected files.

easy. Sod's law dictates that any You can rename files, check the status damaged file will be on sectors of all sectors on the disc, and format scattered about all over the place. It a disc very quickly because the could need a lot of detective work, program formats track 1/side 1 then but there are aids provided. The track 1/side 2 rather than the usual sector map shown in Fig.1 displaying format all of side 1 then all of side the used sectors on a disc, changes 2. You can also read complete tracks, including sync bytes, into however this suffers from the bug in the 1772 disc controler (first reported many moons ago in FORMAT) where some bit patterns cause the read to fail. Try setting up a sector with the first byte containing 4 and the second byte 83. When you then do a track read you will get rubbish after those two bytes - this never affects sector reads though..

> Directory information shows all files, hidden and erased, and there is an option for recovering erased files if possible. This is not entirely idiot proof. The file information for an erased file tells you that recovery may be possible or will not possible. I told it to recover a file deemed impossible, and the directory entry was recovered, leaving me with 2 files of the same name on the disc, the second of which was directory entry because there was no recoverable file.

> This package is very easy to use, and should not be too daunting even for the beginner in disc doctoring. The handbook is clear and plain, and there is a good technical section which gives information about the program itself, disc organization and file structure. It is compatible with SAMDOS2, but not, as yet, fully with MASTERDOS. I believe Kobrahsoft are looking at this, but the review copy I received could not cope with more than 80 files in a directory, and described MASTERDOS subdirectories as 'file type unknown'.

> Sooner or later, everyone who uses discs needs a disc utility package, and this is one of the better ones.

> SAM DICE is available, on 3.5" disc at £12.95 from:- KOBRAHSOFT, Hulme Lane, Hulme, Stoke-on-Trent, ST3 5BH.

MASTERDOS

COMMAND

By: - Ken Elston.

MasterDos provides COMMAND CODES (just like the DISCiPLE & PLUS D) enable the machine code programmer to use the Dos's facilities without having to return to SAM BASIC.

If an error occurs, Masterdos puts the error number into the A register; otherwise the A register will be zero.

In several places you will find to the UFIA (User File Information Area) this is explained in the SAM Technical Manual where it is incorrectly referred to as the UIFA.

The Command Codes currently implemented are:-

INIT - 128 (80H). Looks for an AUTO file on the current disc. No action (or error) occurs if there is no AUTO file. If one is found it is loaded and executed (if it is an auto-running Basic or Code file). This Command Code can only be used in sections B or C of the memory map.

HGTHD - 129 (81H). Get file a header. This routine must be called with IX pointing to the UFIA, which should hold the file type required at (UFIA+0) and the file name (at UFIA+1 to UFIA+10). The routine looks for the file in the current directory on the current drive and either returns with an error code, or transfers the data from the file directory entry UFIA+80, in the UFIA form. The calling code and the UFIA can be in section B, C or D of the memory map.

HLOAD - 130 (82H). Load data from the file you have just read the header for using HGTHD above. HL must point to the destination address, paged in between 32768 (8000H) and 49151 (BFFFH), i.e. in section C of the memory map. The C register should hold of a DVAR by putting it on the the number of 16K pages in the file,

and DE should hold the length MOD 16K. These values can be read from the header loaded by HGTHD. See Command Code 143.

HVERY - 131 (83H). Like HLOAD, but verify the data on the disc against the data in memory. Error code 93 dec if verify failed.

HSAVE - 132 (84H). Save the whose UFIA is pointed to by IX. All relevant data in the UFIA must be complete - for a code file, type. name, start, length and execute address.

HSKSF - 133 (85H). Seek Safe. Under some circumstances (like pressing the Reset button or switching the machine on or off) you can corrupt the disc sector under the drive head. This is often on the track containing the last sector of the last file MasterDos tries to minimise the problem by parking the drive's head. after a LOAD or SAVE, on the last track in the directory (track 3 on a normally formatted disc). This track will be unused unless the directory is fairly full. Calling the HSKSF command code will move the head of the current drive to the last track in directory, unless this would be track 4 (which contains the first sector of DOS) in which case track 3 is used instead.

HAUTO - 136 (88H). Like Command Code 128, but error code 101 is returned if there is no AUTO file.

HSKTD - 137 (89H). Seek Track D. Move the read/write head of the current drive to the track specified in the D register.

HVAR - 139 (8BH). Supply the address floating point calculator stack.

entry, desired DVAR number. NOTE:- it is probably easier to page in DOS (the DOS page is held at 23490 (5BC2H)) and read the disc variables directly. DVAR 0 is at an offset of 544 within the page - this will not change.

HEOF - 140 (8CH). Supply the End-Of-File status (1 or 0) of a specified stream. The stream number should be on the FPCS. It will be replaced by the EOF status.

HPTR - 141 (8DH). Supply the PTR value for a specified stream. The stream number on the FPCS is replaced by the PTR value.

HPATH - 142 (8EH). Supply the **PATHS** on the FPCS. Use CALL 292 (JSTKFETCH) to get page (A) offset (DE) and length (BC) of the string.

HLDPG - 143 (8FH). As Command Code 130, but on entry the A register should hold the page number of the destination address. This need not be paged in.

HVEPG - 144 (90H). As Command Code 131, but on entry the A register holds the page to verify against.

HSDIR - 145 (91H). Select Directory. Similar to DIR="name" in basic. On entry, the registers hold details of the location and length of the desired subdirectory name. DE is the offset, A is the page of the name start, BC is the name length.

HOFSM - 146 (92H). Open a File Sector Map for an OPENTYPE file. IX must point to the UFIA. The routine will create the map and clear the disc buffer.

the disc, IX must point to the UFIA. routine will create a sector address map, and save a 9-byte header to the disc buffer.

the FPCS should hold the to the disc and the byte will go into the start of the next block.)

> HWSAD - 149 (95H). Write Single Sector. On entry, the A register is the drive number (1-7) which is used to access the table at DVAR 111 to get the actual drive to use. D holds the destination track, and E the sector. HL points to the source in memory, which must be in sections B.C or D of the memory map. 512 bytes will be written to disc.

HKSB - 150 (96H). Save a block of data to the disc file. The A register holds the length to save in pages, and DE holds the length MOD 16K. HL points to the start of the data to save, paged into section C of the memory map.

HDBOP - 151 (97H). Save BC bytes to the disc file. DE points to the start the data to save, paged into section C of the memory map. Used by DOS to write strings to OPENTYPE files.

HCFSM - 152 (98H). Close a This routine writes the last buffer to a disc file and creates a directory entry for it. IX should point to the UFIA.

HORDER - 153 (99H). Sort list into ASCII order. HL should point to the start of the list in section B,C or D of the memory map. The BC register should hold the length of each item in the list, and the DE register the number of items. The A register specifies the number of characters to sort on. No paging is performed so the entire list must be paged in before this command code is called.

HGFLE - 158 (9EH). Get a file from disc. The IX register must point to HOFLE - 147 (93H). Open a file on the UFIA. The return is made with the first sector of the file loaded into the disc buffer and RPT pointing to the first byte.

HRSAD - 160 (AOH). Read HSBYT - 148 (94H). Save the byte in Sector. On entry, the A register is the A register to the disc file. (If the drive number (1-7) which is used the buffer is full it will be written to access the table at DVAR 111 to get

the actual drive to use. D holds the source track, and E the sector. HL points to the destination in memory, which must be in sections B,C or D of the memory map. 512 bytes will be read from the disc.

HLDBK - 161 (A1H). Load a block of data from the current disc file. HL points to the destination of the data in memory, paged into section C of the memory map. The A register is the length to load, in pages, and DE holds the length MOD 16K.

HMRSAD - 162 (A2H). Read Multiple Sectors. Equivalent to the Basic READ AT command. The A register is the drive to use (1-7, using DVAR 111 table), D holds the the track, E the sector, C the page and HL the offset (8000H-BFFFH) of the destination. IX holds the number of sectors to load.

HMWSAD - 163 (A3H). Write Multiple Sectors. Equivalent to WRITE AT in Basic. As above, but C and HL hold the source address, rather than the destination.

HREST - 164 (A4H). Restore. Move drive head to track 0. The disc need not be formatted.

HPDIR - 165 (A5H). Print directory. If the A register holds 2, print a simple directory. If it holds 4, print a detailed directory. Neither option does a CLS first. The current stream is used to output.

HERAZ - 166 (A6H). ERASE a file from disc. The file name should be at IX+1 to IX+10. No other UFIA data is needed.

HCHRD - 168 (A8H). Read character from the disc file whose UFIA is pointed to by IX. The character and flags are passed out in the alternate BC register; EXX, PUSH BC, EXX, POP AF gives the character in A, and the carry flag set if the read was Ok, else we hit end of file.

Now before I finish, you will notice there are several holes in the list. The missing Codes are for use within MasterDos, many will cause problems if you attempt to call them - so be warned.

My thanks to Dr Andy Wright, who's original papers I've reworked for this article. You have done wonders with MasterDos Andy, I look forward to your Extended Basic with anticipation.



YNYSFORGAN FARM, MORRISTON SWANSEA. SA6 6QL TEL. (0792) 310865 Cheques payable to

BLUE ALPHA ELECTRONICS
Please add £2 postage and packing
and allow 28 days for UK mainland delivery.
Technical support 2pm to 4pm Mon. to Fri.

NEW - The SAM Sound Sampler (£49.99)

Hear your Coupe make any sound that you can hear at different speeds, backwards, or just part of a sound under your program control.

The Voicebox (£3959) - hear SAM speak under program control via a Offer £29.99 simple routine (included).

Introductary Offer (Limited Period)
Sound Sampler + free microphone (worth £15) for only £42+p&p
Sound Sampler, microphone (worth £15)+VoiceBox for only £60+p&p

BLUE ALPHA ELECTRONICS — a member of TEAM SAM.

UNIDOS The incredible new DOS from Steve Warr for the PLUS D and DISCIPLE. Random files. Sub directories. Hundreds of files on one disk. Hidden files, Protected files, Copy any file of any length without reseting. Openfiles on both drives at the same time. Read&write the same file via different channels at the same time. Redirect stream 3 to disk, incredibly versatile screen dump routines will print any part of the screen any size you want. Error trapping that works. Be able to add new functions and commands. Many more features. State if PLUS D or DISCIPLE, disk size and number of tracks required when ordering. (PLUS D, 3.5 inch 80T will be sent otherwise)

Disc Backup Utility An easy to use program that will copy any type of file and of any size. Allows file names to be changed during copy and wild characters in both source and destination file names. Also has archive features and automatic overwrite of duplicate files. Worth buying just to copy your snapshots! Cassette for both DISCIPLE & PLUS D

File converter Many programs on the DISCIPLE & PLUS D create MD Files. (eg OCP assembler) File converter will change them into ordinary files (and back again if you wish) to allow your own programs to access them. Cassette for both DISCIPLE & PLUS D

Hackers Workbench still the most versatile snapshot hacker available for the experienced programmer. Cassette for both DISCIPLE & PLUS D.

Incremental Backup Utility. Now completly re-written. Make exact copies of your disks with IBU. Only the files that have been added or changed will be copied. Cassette for both DISCIPLE & PLUS D

SAMIBU. Copy a full 780K disk with only 4 disk swaps on a 512K SAM. And even more amazing for the same price as IBU but supplied on 3.5" disk.

SPECMAKER A realy useful Spectrum emulator for your SAM. All the extra SAM keys work in Spectrum mode. Automatically uses SAMs printer port and allows up to 360K of Spectrum programs to be held in SAM memory as a RAM DISK, Programs do NOT have to be changed to make use of the RAMDISK, SPECMAKER does it for you by changing the Spectrum ROM code. Can use Spectrum, microdrive or PLUS D SAVE/LOAD syntax. Many programs that only use cassette are now far more useful as they will work with RAMDISK. PLUS D disks can be loaded into the RAMDISK and saved to SAM disk, includes the RDUTIL utility to allow peek and poke of any file in the RAMDISK. Supplied on 3.5" disk

Now available version 2.8 Many of the requested features have been added such as loading from drive 2, Returning to Spectrum mode without clearing the RAMDISK etc. V2.8 can even read dual density OPUS disks on your SAM.

SPECMAKER is constantly being improved and is the simplest Spectrum emulator for SAM. 1000s of programs work without the need for any conversion. Most other programs need only minor changes.

	PRICES	INDUG MEMBERS	NON MEMBERS
S D Software.	UNIDOS	£19.95	£25.95
70 Rainhall Road,	SPECMAKER	£ 9.95	£12.95
Barnoldswick,	IBU/SAMIBU	£ 3.50	£ 4.90
Lancashire,	DBU	£ 4.00	£ 5.50
England.	FILE CONVERTOR	£ 4.50	£ 5.30
BB8 GAB.	HACKERS WORKBENCH	£ 8.50	£ 9.90
•			
· ·	POSTAGE £0.50	DO NOT FORGET	YOUR INDUG
	(£1.20 OUTSIDE UK)	MEMBERSHIP NUM	BER

UNIDOS POKER

A HACKER'S TOOLKIT

By: - Peter Harris.

article contains the first parts of a three-in-one program for anyone using the new Uni-DOS system on their PLUS D or DISCIPLE. The first listing is a general purpose routine that could be used by any program that uses discs. When you add the second it allows you to enter the name of a Listing 1 snapshot file and then add Multiface type pokes (they are always being printed in the glossy magazines). Finaly, next month, for the the advanced user a third program to examine/change the snapshot registers and to load/save parts of a snapshot.

There should be something for just about everyone here and although it would be almost impossible to do any of this at all using GDOS, using Uni-DOS it is all done in BASIC.

The first thing you need to do is type in Listing 1. This is a selfcontained routine and it is possible to RUN it. It is simply a way of entering a file's pathname, but it has some rather special features. For a start it is fully error trapped so it can cope with any disc errors that occur. Secondly, when asked to enter a pathname there are three different things that you can enter:-

- 1) If you type '1:' or '2:' then this has the effect of changing drives and produce new catalogue.
- 2) If you type a pathname that ends with a '/' then this will change directories for you and again a new catalogue will be produced.
- 3) If you type a filename then the routine checks whether that file exists and then ends.

Alternatively you can enter any two, or all three of these at once so what 8500 FOR x=1 TO LEN x\$ you type in will have the form:-

[<drive>:][<dirname>/][<filename>]

where anything in square brackets is optional. You will see it is quite a powerful way of finding a file and could be used in your own programs.

- 10 LET d=1: REM Drive no.
- 20 CLEAR #: LINE 30:IN dd"/"
- 30 GOSUB 8000
- 7999 STOP
- 8000 REM *************
- 8001 REM * Deal with changing *
- 8002 REM * discs, changing
- 8003 REM * directories, and
- 8004 REM * getting a filename *
- 8005 REM ************
- 8010 LET ct=1: LET m\$=""
- 8020 LET ret=8030: LINE 9000
- 8030 CLEAR #
- 8040 IF ct THEN LET ct=0: CAT dd
- 8050 IF m\$<>"" THEN BEEP .1,10: GOTO 8 070
- 8060 LET m\$="Enter Pathname:"
- 8070 INPUT AT 0,0;(m\$)' LINE x\$
- 8080 GOSUB 8500: IF x\$="" THEN GOTO 80 60
- 8090 LET ms=""
- 8100 IF LEN x\$<2 THEN GOTO 8160
- 8110 IF x\$(2)<>":" OR x\$(1)<"0" OR x\$(1)>"9" THEN GOTO 8160
- 8120 LET x=VAL x\$(1)
- 8130 IN dx: LET ct=NOT (d=x)
- 8140 LET d=x: LET x\$=x\$(3 TO)
- 8150 GOSUB 8500:IF xs="" THEN GOTO ret
- 8160 LET le=LEN x\$-10
- 8170 IF le<1 THEN LET le=1
- 8180 FOR x=LEN x\$ TO le STEP -1
- 8190 IF x\$(x)<>"/" THEN NEXT x: GOTO 8 230
- 8200 IN dd:x\$(TO x): LET ct=1
- 8210 LET x\$=x\$(x+1 TO)
- 8220 GOSUB 8500:IF x\$="" THEN GOTO ret
- 8230 LET num=(AT dd;x\$)
- 8240 IF NOT num THEN LET err=152: GOTO 9010
- 8490 RETURN
- 8510 IF x\$(x)=" " THEN NEXT x

```
8520 LET x$=x$(x TO )
8530 RETURN
9000 REM **********
9001 REM * Error Trapping *
9002 REM ***********
9005 LET err=(PEEK @99)
9010 RESTORE 9100
9020 FOR e=1 TO 6
9030 READ m,m$
9040 IF err=m THEN GOTO ret
9050 NEXT e
9060 IF err<128 THEN LET m$="": GOTO r
9070 LET m$="Disc Error!!"
9080 GOTO ret
9100 DATA 133, "No Disc in Drive"
9110 DATA 135, "Invalid Filename"
9120 DATA 142, "Can't Find Directory"
9130 DATA 148, "Illegal Drive Number"
9140 DATA 152, "Can't Find File"
9150 DATA 149, "Disc Write Protected"
```

While keeping this program in memory, add Listing 2 to it. The program now requires you to enter the pathname of a 48k snapshot file. It then checks whether a backup of this file has been made and creates one if not. This backup is left unchanged while your pokes are added to the orginal snapshot. Having named a file, the command screen is displayed and there is a choice of five commands that you can use to help enter the pokes. Instructions are included and 'QUIT' is the only command that needs 610 PRINT #1; "Are you sure? (y/n)" further explanation. On typing this 620 IF INKEY\$="N" THEN RETURN command, any pokes that have been made 630 IF INKEY\$<>"Y" THEN GOTO 620 to the snapshot are abandonned and 640 CLEAR # this is done simply by overwriting the 650 MOVE OVER dd;b\$ TO n\$ original with it's backup copy.

```
Listing 2
  40 CLS #: LET ret=70
  50 LET com=5
  60 LET m$="": LET 1s=1
  70 IF 1s THEN LET 1s=0: GOSUB 1000
  80 IF m$<>"" THEN BEEP .1,-10: GOTO
     100
 90 LET m$="Enter Command"
100 POKE 23658,8
 110 INPUT AT 0,0; (m$)' LINE x$
 120 GOSUB 8500:IF x$="" THEN GOTO 110
 130 LET m$=""
 140 IF LEN x$<4 THEN LET x$=x$+"
      TO 4-LEN x$}
 150 RESTORE 250: FOR x=1 TO com
 160 READ c$, sub
```

```
170 IF x$( TO LEN c$)<>c$ THEN NEXT x
        : GOTO 220
     180 LET x$=x$(LEN c$+1 TO ): GOSUB 85
    190 IF (sub<0 AND x$<>"") OR (sub>0 A
        ND x$=".") THEN GOTO 220
    200 GOSUB ABS sub: OUT #5
    210 IF m$<>" OR x$="" THEN GOTO ret
    220 LET ms="Invalid Command"
    230 GOTO ret
    250 DATA "POKE", 300, "PLAY", -500, "SWAP
        ",-700, "QUIT",-600, "EXIT",-800
     300 REM ******
    301 REM * POKE *
    302 REM ******
    310 LET m$="Invalid Address"
    320 LET v1=16384: LET v2=65535
    330 GOSUB 8600
    340 IF m$<>"" THEN RETURN
    350 LET add=nm-16383
    360 GOSUB 8800
    370 IF m$<>" THEN RETURN
    380 LET m$="Invalid Byte"
    390 LET v1=0: LET v2=255
    400 GOSUB 8600
    410 IF m$<>"" OR x$<>"" THEN RETURN
    420 POINT #5,add
   430 PRINT #5; CHR$ nm;: RETURN
   500 REM ******
    501 REM * PLAY *
   502 REM ******
    510 CLOSE #*: LOAD pn$: STOP
    600 REM *******
    601 REM * ABANDON *
    602 REM ********
    700 REM ******
    701 REM * SWAP *
    702 REM ******
   710 CLEAR : GOTO 1
   800 REM ******
  801 REM * EXIT *
802 REM ******
    810 CLEAR : CLEAR #: STOP
   1000 REM **************
  1001 REM * Print Snapshot Info *
   1002 REM **************
   1005 CLS
  1010 PRINT AT 0,0; "Filename: "; BRIGHT
        1; INK 2;" ";n$;" "
"( 1020 PRINT "-----
        ----": REM 32 dashes
   1030 PRINT
   2000 REM ************
```

2001 REM * Print Instructions * 2002 REM *********** 2010 PRINT TAB 9; BRIGHT 1; INK 1;" IN STRUCTIONS " 2020 PRINT "Type:" 2030 PRINT '" POKE address, value" '" to enter a MULTIFACE poke." 2040 PRINT '" PLAY"'" to load the sn apshot." 2050 PRINT '" SWAP"'" to swap to ano ther snapshot." 2060 PRINT '" QUIT"'" to abandon all pokes and swap"'" to another s napshot." 2070 PRINT '" EXIT"'" ASIC." 2290 RETURN 8250 OPEN #4;dd;"./"RND 8260 LET m\$="Not a 48k Snapshot" 8270 LET pos=num*256-255:POINT #4,pos 8275 LET x=CODE INKEY\$#4: LET y=x-64*I NT(x/64)8280 IF y<>5 THEN GOTO ret 8281 REM *************** 8282 REM *Test Write Protection* 8283 REM *************** 8290 POINT #4, pos: PRINT #4; CHR\$ x; 8300 REM ************** 8301 REM * Make a backup copy * 8302 REM * if necessary 8303 REM ************** 8310 LET n\$=(IN #4,10) 8320 OPEN #5;dd;n\$RND 8330 LET m\$="Not a Uni-DOS File" 8340 IF (LEN #5)<>49152 THEN GOTO ret 8350 LET bs=ns(TO 7)+".BU" 8360 LET m\$="That's a Backup File" 8370 IF bs=n\$ THEN GOTO ret 8380 IF NOT (AT dd;b\$) THEN MOVE dd;n\$ TO bs 8490 RETURN 8600 IF x\$="" THEN RETURN 8610 IF x\$(1)="#" THEN LET x\$=x\$(2 TO): GOTO 8700 8620 IF x\$(1)>"9" OR x\$(1)<"0" THEN RE THRN 8630 FOR x=2 TO LEN x\$ 8640 IF x\$(x)<="9" AND x\$(x)>="0" THEN NEXT x 8650 LET nm=VAL x\$(TO x-1) 8660 LET m\$="Out of Range" 8670 IF nm<v1 OR nm>v2 THEN RETURN 8680 LET x\$=x\$(x TO): LET m\$="" 8690 GOTO 8500 8700 IF xs="" THEN RETURN 8710 LET nm=CODE x\$(1)-48: IF nm>9 THE

N LET nm=nm-7

8720 IF nm<0 OR nm>15 THEN RETURN

8730 FOR x=2 TO LEN x\$ 8740 LET n=CODE x\$(x)-48: IF n>9 THEN 8750 IF n>=0 AND n<=15 THEN LET nm=nm* 16+n: NEXT x 8760 GOTO 8660 8800 IF x\$="" THEN GOTO 8830 8810 IF x\$(1)="," THEN LET x\$=x\$(2 TO)): GOSUB 8500 8820 IF x\$<>"" THEN RETURN 8830 LET m\$="Missing Parameter" 8840 RETURN

Next month, the final part with even to return to B more powerful features. See you then.

EXIPAGE

For Spectrum & SAM Coupé

With FREE Sam to Sam updates. Original Sam ROM bugs overcome Viewdata / Graphics Author Auto/ Interactive/Free Format including full SCREENS use.

Only £15

Less 10% to INDUG members or 20% off for updates. Spectrum-Spectrum or Spectrum-Sam. For full details send SAE to FLEXIBASE SOFTWARE, 20 THE PARKLANDS, DROITWICH, WR9 7DG.

A brand new monthly A4 magazine for serious users of the Spectrum, SAM Coupé and Sinclair QL. What you can expect ...

An editorial content which is unrivalled,

Authoratative reviews,

• A great mail order service - obtain hardware and software from Kobrahsoft, Garry Rowland, Tasman, Flexibase, BG Services and many more at low prices,

 A comprehensive telephone and postal helpline,
 Full coverage of the SAM Coupé - not just some token pages each month as the vast majority magazines seem to specialise in,

PD library and a SAM PD column by Brent Stevens,

And much much more!

Try issue I today...only £1.75...or try one of our money saving subscriptions which drop the cover price to as low as £1.35 per issue.

Garner Designs, 57 Lovers Walk, Dunstable, Bedfordshire, LU5 4BG.

Software for the SAM COUPÉ



£10.90 DISC ONLY

SAM DATABASE

Massive capacity filing program. 256K version stores 128K of data - 512K version stores 384K - in continuous memory. Store more with external RAM modules - up to 4.4MBi .

Data is compressed to allow maximum record storage.

Random, rather than fixed, fields for greatest flexibility.

Screen mode 3 used to display records. You define fields on screen wherever you want them, using windows. Line drawing and colours available to enhance the display. Choose from a range of different character sets.

·· You decide which field is to be used for sorting, and the records are automatically filed in order as you add them. Add, edit, amend, make printed copies.

There is a buffer search facility to help you find the records you want to display.

includes routines to allow you to convert files from Lerm Address Manager and GM Base for use with SC_FILER.

Comes with a demonstration database which records all the Z80 machine code instructions, their operation, effect on flags, etc.

COLOURED

PRE-FORMATTED SAM COUPE DISCS. 3.5" DSDD

Ready to use. Available in RED WHITE BLACK YELLOW ORANGE GREEN

60p each. Add postage - £1 per order UK. £2 per order overseas.



COLOURED

NOW BOTH PROGRAMS ON ONE DISC, WITH PROFESSIONALLY WRITTEN MANUAL

col. full screen Editor/ Assembler, using no SAM ROM, so competible with all versions. Disassembler included - Monitor to come in future upgrades. Screen mode 3 uses one of 32 Editor character sets - choose the one you find easiest to read. Recognises the standard opcodes and pseudo-opcodes and 102 undocumented codes. User friendly. Clear error messages - words, not codes. Automatic tabbing, 14-character labels. Hex or decimal input and listing. Search facility. List source code to screen or

Two-pass assembler, printer. without listing to screen or printer, displays code start and end addresses and length on pass 1. Source files to get you started. Easy enough for the beginner, sophisticated enough for the expert. Now allow to converter includes Assembler source code to be used with SC_ASSEMBLER. Still includes the FREE Spectrum Emulator:

£12.50 DISC ONLY

DUST COVERS

SAM COUPE (MATCHES COLOUR, SHAPE MOULDING) WATERPROOF, MACHINE WASHABLE, £5.50

PHILIPS CM8833 MONITOR COLOUR WHITE, £7,50

PRINTERS PHONE FOR PRICES

Cheques payable to

S.J. NUTTING

Post free UK. Overseas add £1



nteve's ortuare Histon, Cambridge, CB4 4XX

2 0223 235150 6pm - 9pm

NEV'S

HELP PAGE

By: - Nev Young.

those who suprised at the number of ways of this and to use it, set the quite Nutting who, from machine code, built a line of basic in the edit area and then executed it as a direct command.

Many just didn't grasp the problem at all which was to call basic and then return to the machine code. In effect using basic as another machine code procedure.

The first method comes from Steve He only half addresses the problem but does provide a neat way of getting out of machine code back to manipulate stacks. His routine and explanation are:-

If you are lazy then you can return to BASIC without having to worry about returning the stack to its original by doing the equivalent of hacking your way back into BASIC. This is done using the instructions (which will work on any Spectrum):

> LD SP, (23613) JP 7030 :1B76hex

This also has the effect of moving straight to the next BASIC command, completely bypassing the process of returning a value to the USR function.

The second part of the question is about calling BASIC from m/c. This is not possible - at least not without setting up two separate machine stacks which then becomes quite complex. The problem is that BASIC requires the complete use of this stack and so we can't leave return addresses on it. Rather than CALLING BASIC, all we can

Last month I promised to discuss the do is RETURN to BASIC after it has problem of calling Basic from machine called our m/c, however we can make a code. First, I must say thanks to all return to a different line of BASIC. replied. I was quite The routine below is an example of solving this problem. Some were, to my register to the BASIC line number that inspired, like Steve you want to return to and then jump to this routine:-

> LD SP, (23613) LD (23618), HL XOR A LD (23620), A JP 7030

then when you want to go back to m/c, you must re-call it using the USR function again.

Thanks for that Steve, however what I consider to be a complete solution any part of basic without the need to is provided by Francis Miles whose letter I reproduce here.

Dear Nev Young,

In your latest HELP page you discuss question of "CALLing BASIC the routines from m/c".

I use this technique a lot in my programs, mostly so that I can leave cartridge/disc_SAVE/LOADs in Basic, and my routines are now pretty well standardized. The relevant BASIC looks like this:-

- 50 DIM S\$(10): LET D=1: LET S=D: LET
- 100 GOTO USR 28000: REM nb not random
- 199 REM loops for cartridge/disc hand ling
- 200 LOAD *"M";D;S\$ CODE S: GOTO 100
- 300 SAVE *"M";D;S\$ CODE S,L: GOTO 100
- 400 ERASE "M";D;S\$: SAVE * "M";D;S\$ CO DE S,L: GOTO 100
- 500 VERIFY *"M";D;S\$ CODE: GOTO 100
- 600 CAT D: PAUSE 0: GOTO 100
- 700 ERASE "M";D;S\$: GOTO 100

this case, of course other addresses can be used.

restt JP start start LD (bassp), SP LD SP, (stack)

The stack for your m/c is kept separate from the BASIC stack at any convienient address "stack"; the current address of the BASIC stack pointer is saved in "bassp".

Now if you want to use eg BASIC line 600 to catalogue your disc, you write

LD BC,600 CALL bloopand continue

The "bloop" ("loop through BASIC") subroutine goes like this:-

bloop EQU \$;loop through BASIC line bc ;put restart addr in restt. LD HL,blp2 LD (restt+1),HL basic LD (stack), SP LD SP, (bassp) ;correct HL' for ret from USR ;function (unnecessary if HL' ;hasn't been used in m/c EXX LD HL, 10072 ĒΧΧ RET ; reentry from BASIC to here blp2 LD SP, (stack) LD HL, start LD (restt+1),HL

RET

The effect of this is that when the BASIC line has been executed, GOTO 100 calls the m/c at "blp2" instead of the usual start; The code at "blp2" puts this back to normal.

A jump to the label "basic", with a line number in BC, puts you back into BASIC with no provision for return to m/c. If BC holds 10000 you get an "OK" error report.

The machine code starts at 28000 in loading BASIC variables from m/c, is case, of course other addresses which may be of interest. The BASIC above declares variables D, L and S an array S\$(10). The "start" routine contains the following sequence:-

> ;locate BASIC variables LD DE,3 ;drive number LD B, 'd' CALL loc.v . ADD HL, DE LD (driv), HL ;file length LD B, '1' CALL loc.v ADD HL, DE LD (flen), HL ;file start, always "fst" LD B, 's' CALL loc.v ADD HL, DE LD DE, fst LD (HL),E INC HL LD (HL), D ;filename LD DE, 6 LD B, 11010011b ;s\$() CALL loc.v ADD HL, DE LD (fnam), HL

This is not so straightforward as it looks (for the "loc.v" routine see below). The numeric variables must be "small integers, less than 65536; so floating that their representation has zero in its first byte and the value in lo-hi in the next two. If you save space in BASIC by declaring LET D=PI-PI or LET D=PI/PI, the variable is given a value in full floating point format and the routine will not work.

Provided this condition is met, the drive number and the file length can be loaded (lo-hi, of course) into the two bytes at "driv" and the two bytes at "flen", and they will be read correctly from BASIC; similarly with a 10 byte filename at "fnam". You are unlikely to do anything in m/c which moves the BASIC variables, but if you I also use a standard system for do you must go through this routine

again; their values will not have changed.

The "loc.v" subroutine is quite simple - the ROM does most of the work.

```
loc.v EQU $
;locate BASIC variable
LD HL,(23627) ;vars
locv1 LD A,(HL)
CP B
RET Z
PUSH DE
PUSH BC
CALL 6539; NEXT.ONE
EX DE,HL
POP BC
POP DE
JR locv1
```

NB only that B on entry must have the 3 bit identifier for the appropriate type of variable in its hi bits: see Chapter 24 of the Spectrum manual. For one-letter numeric variables this is just the same as the lower-case letter.

Yours sincerely Francis G Miles

Thank you very much indeed Francis I am sure that you spent a great deal of time on that letter. Hopefully many of the readers of FORMAT will be able to put your ideas to good use.

Now for something completly different. Harry Connel of Hartlepool writes to ask if there is a conversion program for OCP Advanced Art Studio.

I believe that a conversion has been made but it is not widely available as there was so little demand for it. The editor has more details if you want to ring him.

Just as an aside Harry I see from your letter that you claim to have phoned OCP. This can not be. They are, sadly, defunct. Datel who now market the PLUS D have no connection, to my knowledge, with the ex OCP company.

Now for the "regular" plea for help from all of you wonderful readers. E.H.Cooke-Yarborough makes use of a 24

channel analogue to digital convertor for the spectrum build by University Computers of Cambridge. Sadly this is yet another defunct company. The problem is the A-D, while working perfectly on its own, does not work when connected to the through port of the disciple. Can any body shed any light on the problem?

More machine code problems from Tony Jeenes. He is attempting to convert an interrupt driven routine for the Spectrum to work with the SAM. As it stands it uses IM2. While it works fine on the Spectrum the keyboard locks up on SAM.

IM2 was used a lot by Spectrum programmers as there was no other way, without hardware, to get a routine to work during the interrupt cycle. IM2 can be directed to use prety well any address. It was then normal to return to the Spectrum ROM by jumping to the IM1 address of 56.

On the SAM things are much simpler, and also more complex (?). Well its more complex as the interrupt is used for many different things. When an IM1 interrupt occurs the status register is read from the ASIC at port 249. But these status bits only last for a few micro seconds and are then removed. So if you dont read then quick then they are lost.

Things are simpler because the SAM ROM lets you call your own routine for any of the different causes of the interrupt. All you have to do is put the address of your routine at the vector address 23266 (5AE2hex) and end it with a RET. There is no need to change to IM2 any more. Or if you want you could use vector 23292 (5AFChex) which is also called 50 times a second but is intended for the mouse. You should in any case locate your interrupt routine in the SAM System Page (page 0) on the "heap".

This starts at address 16384 when the system page is resident. and has a maximum address of 19200 but beware the basic stack grows down from 19200 and if the two meet the machine will

crash. To reserve space for your routine on the heap call the ROM at address 262 (0106hex) with the number of bytes you need. On return DE will hold the address of where your space has been reserved. If the carry flag is reset there was not enough space.

Sorry I've started to ramble on and get off the point.

Whats this? A help letter for Uni-Dos? Sorry don't know anything about it. Well maybe a bit. Ok quite a lot actually. The query is about the value held in the DOS variable at address 11. When POKE @11,1 is used to set it to 1 and then (PEEK @11) used to read it it holds 129. Why?

The reason is that If bit 8 of the var is reset then every interrupt (ie 50 times per second) the printer port is tested and if a printer is found and is ready then the printer initalization codes are sent to the

printer. Then bit 8 is set. So the PEEK should return 1 until the printer is made ready when it will change to 129.

V.H.Taylor has written to tell me I missed a very important point when I wrote about the use of the SCART socket on SAM. That is the SAM SCART cable is NOT a simple pin to pin connector. Other cables not built specifically for the SAM will probably not work. For the connections needed see page 172 of the Sam manual. I had assumed that the correct cable was being used.

Ok thats it for this month. As usual if you have any problems send them to:- Nev Young (Format Help Page), 70, Rainhall Road, Barnoldswick, Colne, Lancashire, BB8 6AB, England.

er is found Remember to send <u>FULL</u> details, or I the printer wont be able to help.

VTX5000 MODEMS - GET ON LINE

Spectrum/+ £15, +2A/+3 £20, 128K/+2 ring for details (add £3 per unit for overseas delivery)

THE FIXIT £9.50

Lets 48k addons run on your +2A/+3 (add £1 for overseas)

NEW SAMPLIFIER £20 *NEW*

Self contained stereo amp which is powered from SAM. Plugs into lightpen port. Stereo 3.5mm socket will drive headphones or speakers. Speakers available for £5 pair. (For overseas delivery please add £1 for amp, £2 for amp and speakers)

B.G.SERVICES (Brian Gaff). 64, Roebuck Road, Chessington, Surrey, KT9 1JX. Tel 081 397 0763 Please allow 28 days for delivery

SAM COUPÉ AND SPECTRUM UTILITIES USEFUL &

"OUTLET"

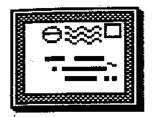
GRAPHICS INFO AND IDEAS!!

INTERESTING HOMEGROWN SOFTWARE!!

Monthly since 1987 – now on ALL of the popular SPECTRUM systems SPECIAL OFFER – First time buyers send only £2.50 for the latest issue on

PLUS 3 DISC, DISCIPLE/PLUS D, OPUS, MICRODRIVE, TAPE AND SAM DISK/TAPE

Chezron Software, 605 Loughborough Rd, Birstall, Leicester LE4 4NJ



YOUR LETTERS



Dear Editor,

First of all I would like to say what a good job Dr Andy Wright has done with MasterDOS. I do not think that the write up by Carol Brooksbank, while it was good, can do it justice. You just have to have hands on to get to know what it can fully do. I would be lost without my copy now.

Secondly, when are we going to get a proper word package for the SAM and not just a Spectrum clone? Tasword and D.T.P. are only Spectrum programs running under an emulator.

Thirdly, do you know of any books on Z80 programming and where I might be able to get them? I have managed to get a copy of "Spectrum Machine Code Made Easy" volume one for Beginners by James Walsh, from my library. I now find that there is not a volume two. I found this book a great help.

Lastly, I would like to ask if there is any reader who might have a copy of "FIREFLY (host)" to run a bulletin board. I would like to get a copy, which I might be able to convert for SAM.

Yours sincerely, Martin Eves.

1) I agree. 2) Soon I hope. 3) Try 'Advanced Spectrum Machine Language' by David Webb, published in 1984 by Melbourne House, ISBN 0-86161-160-8, now out of print but your library might help. 4) Anyone help Martin? Ed.

Dear Editor,

This is more of a plea than a letter. I recently sent a letter to most of the major computer companies, asking for information on SAM COUPE games, I have had few replies. US GOLD told me that they were converting STRIDER. Digital Intergration sent me a very pleasing letter about the conversion of the new F16 Combat Pilot and D&H Games (one of my favourite companies) sent me a letter saying they were to convert no more games

because of the lack of demand.

If every SAM owner wrote just one letter to all the major companies then they would have to stand up and take notice. For the price of a stamp you could expand your SAM software library a hell of alot. Please consider it.

If anyone is interested they can write to me at:- 147, Heol Llanishen Fach, Rhiwbina, Cardiff, CF4 6RF.

Yours sincerely, Andrew Hood.

Dear Editor,

I have a SAM with two drives and a communication interface. I also have a serial SINCLAIR printer. My contacts in Holland with SAM users are nil. I want to print but my printer does not seem to work very well. For instance with TASWORD it prints the first 2 or 3 lines and the end, sometimes also something in the middle. Did I read in FORMAT that there is another interface for SAM and if so is it better. I have also read in the same issue that there are troubles with two drives and the interface that can be solved by taking away the jumpers. Do you know if that will solve my problem?

It would be a great relief if my problem can be solved for this letter is made on a PC, and I don't like it. There are about 5 or 6 SAM's in Holland at the moment so far as I know.

Yours sincerely, S.Kempees.

See last months Help Page for advice on problems with serial printers, you just have the wrong setting somewhere.

Yes there is the SPI which we do, but that is for Centronics/ Parellel printers. The reference to jumpers on an interface refered to SAMCO's external drive interface. The Comms interface wont upset your disc drives.

Finally, if you want to contact the many SAM users in Holland, place a contact notice in the SMALL ADS. Ed.

Dear Editor,

- I have just taken delivery of an SPI Sam Parallel Interface and found that as documented, it responds to the and LLIST commands. However LPRINT when attempting to send control characters to the printer I discovered that the ESC command (CHR\$ 27) was not This also applies to command characters less than 32. The remedy however proved to be simple. It is only necessary to add 128 to the value i.e. instead of CHR\$ 27 use CHR\$ 155 etc. I feel it would helpful if this information were to be included in the User Instructions.

Thepossibility of transferring information between computers is very attractive. Would it be possible to transfer data to and from a Spectrum via a Discovery 1 disc drive unit, include which does of course parallel printer interface? Presumably a special cable would be required for this purpose.

So far I am very satisfied with this device, and look forward to exploring its further possibilites.

Yours sincerely, Peter R. Wood.

method may work with some printers but most use codes 128 to 255 for extra characters. The correct way to send control codes from SAM (and this applies to all interfaces - not just our SPI) is to OPEN #4; "b" and example PRINT #4; CHR\$ for 27; CHR\$ 45; CHR\$ 1 (which will turn on underlining on an Epson.

On transferring, yes it can be done, but it is better in machine code and you will need the right cable. More on this subject in FORMAT soon. Ed.

Dear Editor,

First, I would like to thank you for producing the only Spectrum magazine which provides a useful service to the reader. The problem with the other magazines is that they have become far too games orientated. In fact, some of classed as can hardly be magazines at all! Take a look at the latest editions of Crash (Trash)? and Sinclair User (Sinclair Useless!) and What I need is the patch code (it you will see what I mean. FORMAT has was in Vol 2 no. 8 as well) that was almost as many pages but costs only originally supplied. I asked Hisoft

around half the price! The inclusion of tapes containing games to justify the price of the glossy magazines just makes matters worse. It's not a case. of 'buy the magazine and get a free tape!', it's more like 'buy a tape and get a free leaflet!'.

Anyway, enough of that. The other thing I wanted to write to you about is that my poor PLUS D has died on me recently. It came off the connector whilst I was moving the computer when it was switched on! was hoping you could tell me where I may be able to get it fixed. remember reading some time ago that MGT had sold the PLUS D to Datel. So I sent a letter to Datel and still have not received a reply after over 3 months now. I have also phoned them up and they told me they didn't do any repairs at all! Now that MGT become SAMCO, I was wondering if they still repair PLUS D's and also what their address is. Thanks for any help you can give!

Yours sincerely, K.H. Tang.

Don't knock other magazine just because they are designed to apeal to a different audience. I get CRASH and S.U., I don't read them - just pass them on to someone who does. But I do get a report of what goes on in their pages. Not my cup of tea, but they still sell many thousands each month.

For PLUS D repairs contact : Electronics (their advert is in this issue) they will also DISCiPLEs. Give them a ring and arrange to get your PLUS D down to them. Ed.

Dear Editor,

I don't know if you can help me but I've just got the Hisoft C Computer (from Hisoft). Unfortunately they no longer supply the DISCiPLE/PLUS D versions. Ιt is supposed to be microdrive compatible but things are not that simple, because although the program activates the drive loading or saving, absolutely nothing is put on the disc. (Although I can still snapshot it).

and they suggested contacting you.

I'm at University and I'm trying to learn C and I find it a lot easier to use a Spectrum than the single Unix Mainframe intended for undergraduates! If you could be of any help I would be most grateful either through FORMAT (although I appreciate that you probably have not got the time for the latter).

Yours sincerely, G.New.

All back issues of FORMAT are still available, and yes it was 2/8 that had the Hisoft C article. However I have been unable to find out from Hisoft why they no longer do the version. Perhaps a reader may be able to help you out of your fix. Ed.

Dear Editor,

I have just read SAM Supplement issue #8. I borrowed a copy from a thought you should know about a letter. that has been printed (if that is the right term when it is on disc). The letter, from a Mr S.G.Greenfield, wasvery uncomplimentary about INDUG and FORMAT.

I was surprised that SAM Supplement would waste so much space (eight screens full of text) on a tirade of abuse against you and the user group. How can he claim that coverage of SAM is minimal in FORMAT, you have just finished a long and detailed series (Carol's wonderful Money Manager) that really put life into SAM Basic in a way that the manual failed to do. Your reviews of SAM products, the coverage in Short Spot, and the many articles that appear, can't possibly be called minimal coverage.

As to his complaints about postal deliveries he wants to try living in London as I do. Last week I had FIVE poll tax letters delivered, not one addressed to my property. In the last year I have twice had to complain to the Royal Mail because my copy of Computer Shopper never arrived.

You have explained the relationship between INDUG and FORMAT so often that fail to see how anyone can misunderstand.

My thanks to INDUG, FORMAT, yourself

and your writers, if Mr Greenfield wants to stop his membership then the user group is better of without him.

Yours sincerely, Chris Morris.

Ι had seen the issue of SAM Supplement, and I have had several readers ring to me about it. I'm sorry I've had to cut your letter so severely, but as it was even longer than Mr Greefield's I did not want to bore our readers with all the details.

Mr Greenfield is entitled to his opinions, provided of course they are based on fact (I have covered one of his erroneous comments in editorial this month). Another point he raises is our lack of replies to his letters. All readers will know that we do not have the staff to allow us to give personal replies to the hundreds of letters we receive. What time we do have for letter writing has friend to see what it was like, and to be reserved for overseas members who cannot use telephone the 'Hotline'. ALL letters are read, but few can be replied to without the rest of our services to readers suffering as a result. The hotline is open, even in the evening (though then it is really for technical queries only) and it is, in 99% of cases, easier to solve problems when I can talk to someone and ask questions.

We don't like to loose any member, you are all important, but I must sometimes look to the needs of the majority. If Mr Greenfield had been co-operative over his alleged missing issue of FORMAT there would never have been a problem, sometimes people are their own worse enemy.

Thank you for your support, but perhaps next time it would be better to write to whoever publishes anti INDUG comments. Ed.

* - * - * - * - * Letters may be shortened or edited to fit on these pages.

This is YOUR letters page so it is up to you, our readers, to fill it. Send your letters to the usual address and mark the envelope LETTERS in the top left-hand corner. Keep your letters as short as you can so we can fit in as many as possible.

* * SMALL ADS * *

FOR SALE Brother M1009 Dot Matrix Printer (dual Centronics/RS232) good working order with manual, centronics lead and two spare ribbons. £80 o.n.o. Tel: Martin on 051-639-2891 after 6pm.

48K SPECTRUM+, PLUS D disc interface, 3.5" DSDD disc drive, Brother HR5 Thermal Printer with ribbons and paper. All manuals, some software, £180 or will split. Phone Jeff on 0527 63330.

FOR SALE Spectrum +/+2/+3/128K Computer Games. Including Robocop, Chase H.Q., Speedboat, Assassin and many more. Over 80 games for only £200. Tel 0322 279899 after 5pm and ask for Scott. All games are originals in their boxes.

SAM Coupé Computer with Football Director II, Flash!, demo tape, manuals, leads, magazines and lots of compatible Spectrum software. Will swop or sell - any reasonable offers? Tel: Worthing 40346. Philip Wood.

MORTGAGE FORCES SALE OF STFM, Printer, Disc Drives, Lots of new components, RAMs, 74's, Mathcopro, CCTV, etc. SAE please for list to Graham Curtis, 28 Hawthorn Park, Bideford, North Devon. EX39 3DT.

FOR SALE Spectrum+ 48K with PLUS D, DSDD Drive, Disc Two Face 32 interface, Alphacom printer, Tape Cassette recorder, Disc æ software. Working order. £115 the lot. Phone Steve Hill on 0732-456537.

PLUS D DISC SYSTEM Disc Drive and Interface £60. Spectrum+3, some games, £100. Phone M.Morley on Grimsby (0472) 813450.

FOR SALE SAM Coupé 512K + 2 disc drives, Parallel printer interface, Latest ROM & DOS, Technical Manual, Various Programs. £250. Also Spectrum, PLUS D. Drive, Programs, Manuals, Interface 1 8 Microdrives, Contact Frank Meek, 5 Rue De Mamer. L-8390 LUXEMBOURG. Nospelt, Tel. 352-308462.

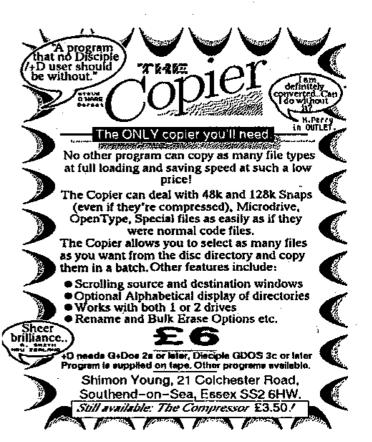
SAM Coupé In excellent condition, boxed with manuals, Disc drive, D.O.E., Dragon Tiles, new ROM & DOS. £180 for all. Ring 0705-583755 after 5pm. James Knapman.

MEGA BUNDLE! 512K SAM Coupé, Voicebox, Joystick splitter + Joystick, dustcover, mags, 80 disc box, 40 cassette holder, Over £120 of SAM software, Samtape 2 + over £100 of Spectrum games, CD Player. Everything boxed, excellent condition. Worth over £660, sell for £400. Ring Matt on 081-950-0870.

YOUR ADVERT

Selling, Buying, Pen Friends, etc. Any PRIVATE advert, up to 30 words (subject to acceptance), will printed FREE in the next available issue. Any software sold must original copies, in working order and with full instructions. The publishers will not be held, in any responsible for adverts in column. Trade advertisers contact the publisher for rates.

PLEASE NOTE: - If your advert remains unpublished after two issues please send it in again.



FORMAT BACK-ISSUES

All issues, from Volume 3 Number 1 right up to the latest issue, are still available. To order quote the Vol No and Issue No. Price £1.50 each, (5 or more £1.25 per copy)

Volume 1 and Volume 2 of FORMAT now available only as complete volumes. Order Code FBI-V1 (Vol.1) Price £10.00 Order Code FBI-V2 (Vol.2) Price £12.00

FORMAT BINDERS

Hardcover binders to protect your valuable magazines. Each will hold 12 issues, easy to insert/remove.

Order Code FMB-01 Price £4.50

CONVERSION SOFTWARE

For DISCIPLE or PLUS D (supplied on tape). You must have the original tape copy of the software to be converted. Most require latest version of DOS.

ARTCON 48 Converts the 48k OCP ART STUDIO to disc operation.
Order Code FST-02 Price £4.50

TASCON 128 Converts TASWORD 128 to disc. All features retained.
Order Code FST-05 Price £4.50

TASCON +2 As for TASCON 128 but converts TASWORD +2 to disc.
Order Code FST-06 Price £4.50

LATEST DOS VERSIONS

G+DOS 2a for PLUS D (ROM 1a)
Order Code FST-90 Price £4.50

GDOS 3d for DISCIPLE (ROM 3) Includes new set-up program, far easier to use. Order Code FST-91 Price £4.50

SAMSPEC SOFTWARE

SAM + Spectrum software on one disc.

FONT LIBRARY #1. 100 screen fonts Plus support software, easy to use on either computer. Supplied on 80 track disc (state 3½" or 5½" on order) or special +3 disc (Spectrum files only) Order Code SSD-01 Price £6.95

MONEY MANAGER Advanced Personal Budgeting System, Spectrum version requires 128k/+2 (not +3) Supplied on 80 track disc (state 3½" or 5½") Order Code SSD-02 Price £12.95



HARDWARE

S.P.I. - SAM's Parallel Interface. Parallel Printer full feature Interface. Totally compatible SAM's ROM and DOS printing routines and with utility programs like FLASH The interface has the and TASWORD 2. of being added advantage DIRECTIONAL so allowing information to be read into your Coupé from almost ANY other computer. Uses standard BBC printer lead (see below). RRP £21.95 Price £15.95 Order Code SPI

PRINTER LEAD

Top quality parallel printer lead (BBC Standard). 2 meters long. For use with DISCIPLE, PLUS D or SAM.

Order Code PPL-01 Price £7.95

SAM Coupé SOFTWARE

DRAGON TILES

The thinking man's game. Always different, always taxing, the most addictive game so far written for SAM. Supplied on 3.5" disc. (tape soon)
Order Code SCD-01 Price £6.95

ORDERING

All prices include UK Postage and Packing. Overseas readers please add 10% to total order for extra postage.

Please WRITE YOUR ORDER ON A PIECE OF PLAIN PAPER, and mark envelope ORDER.

Clearly state Order Code; Title; Quantity required; price & add any postage as above. Remember to quote your membership number or we can't send out your order. Payment in STERLING by Cheque (UK bank). P.O. Euro Cheques or Cash. Make cheques payable to FORMAT Publications. Payment MUST accompany order, do not send by different route.

Please allow 28 days for dispatch. Shortages or non-delivery should be reported within 14 days. FORMAT Publications will not be held liable for delays or non-delivery due to circumstances beyond its control.

SPECIAL OFFER

FOR A LIMITED PERIOD ONLY

PROGRAMS FOR THE PRICE OF 2

- SELECT FROM -

DISCMANAGER E12.95
TOTAL CONTROL OF YOUR DISC

DISC MATE FID-95
THE ULTIMATE DISC COPIER

FASTWORD + E9-95
WICKES PROCESSOR & THESAURUS

THE ORGANISETR - ONLY ES

FILEMASTER £8.95 UNLIMITED DATASTORAGE!

LITILITY DISC E10.95 ELEVENGREAT PROGRAMS.

PLEASE STATE YOUR DRIVE SIZE-AND IF FOR PLUSD OR DISCIPLE

COMING SOON.... A MAJOR NEW PROGRAM FOR SAM.

THE MASTERDOS DISC ORGANISER

THIS IS ONE PROGRAM THAT IS DEFINITELY WORTH WAITING FOR.

BETTERBYTES

10 SPITTAL TERRACE · GOSFORTH NEWCASTLE UPON TYNE NE3 1UT · TEL: (091) 285 6185